

February 21, 2019

Re-Issued: June 11, 2024 April 28, 2025

Effective: May 1, 2025 Date on Which the Market Renewal Program

Goes Live

Draft Accounting Procedures Handbook Update

Accounting Guidance Related to Commodity Pass-Through Accounts 1588 & 1589

Contents

Introduction	1
SECTION I: Regulatory Accounting Guidance related to Account 1588 RSVA Power and Account 1589 RSVAGA	4
Background	4
Energy and GA Transactions Recorded in Revenue Accounts 4006-4055	4
Energy and GA Transactions Recorded in Cost Accounts 4705 and 4707	6
RPP Settlements Guidance	7
Illustrative RPP Settlement and Accounting Transactions Example	. 12
SECTION II: Rate Application Related Adjustments	. 41
Background	
DVA Continuity Principal Adjustments for Account 1588	
1 st True-up Adjustment - IESO CT 142	
2nd True-up Adjustment – IESO CT 142	
Unbilled to Billed Adjustments	
CT 148 GA Allocation Adjustment	. 43
DVA Continuity Principal Adjustments for Account 1589	.44
Unbilled to Billed Adjustments	.44
CT 148 GA Allocation Adjustment	. 45
GA Analysis Workform Reconciling Items	.45
Unbilled to Billed Adjustments	.46
CT 148 GA Allocation Adjustment	. 46
Other Commodity Variance Account Differences	. 46
SECTION III: Accounting Guidance related to Embedded Generation Settlement	.47
Background	.47
Feed-In Tariff (FIT)	.47
EG Settlement with the IESO Illustrative Example	.48
Accounting Entries	. 56
Renewable Energy Standard Offer Program	.57
Hydroelectric Contract Initiative Program	.59
SECTION IV: Accounting Guidance related to Embedded Generation Reporting to the IESO Impacting Account 1589, RSVA _{GA}	
General Summary	. 61

Introduction

The OEB issued a <u>letter</u> on July 20, 2018, advising electricity distributors of the OEB's initiative to standardize the accounting processes used by distributors related to Regulated Price Plan (RPP) wholesale settlements and procedures to improve the accuracy of the commodity pass-through accounts: Account 1588 – RSVA_{Power}, and Account 1589 – RSVA_{GA}. Accordingly, on February 21, 2019 the OEB provided an initial set of standardized requirements for regulatory accounting and RPP settlements (Accounting Guidance). All distributors are expected to follow this Accounting Guidance.

The commodity accounts¹ capture the largest monthly transactions recorded by electricity distributors in their financial records. This accounting guidance is needed to help improve the accuracy of Accounts 1588 - RSVAPower, and 1589 - RSVAGA since the balances of each of the two accounts are refunded to/recovered from different groups of customers, due to cost causality. Account inaccuracies can significantly impact the different groups of customers.

The balances accumulated in Account 1588 - RSVAPower are caused mainly by all of a distributor's electricity customers², with the exception of embedded wholesale market participants³ (EWMP), and are therefore allocated to and recovered from all customers in all customer classes through a Group 1 deferral and variance accounts (DVA) rate rider, (excluding EWMP customers). The balances accumulated in Account 1589 - RSVAGA are caused by a distributor's Class B non-RPP electricity customers, excluding EWMP customers, and are thus allocated and recovered from only Class B non-RPP customers through a Global Adjustment (GA) rate rider, (excluding EWMP customers). Both Account 1588 - RSVAPower and Account 1589 - RSVAGA have been categorized as Group 1 variance accounts, and therefore these accounts are reviewed each year for disposition as part of the distributors' incentive rate-setting mechanism applications.⁴

The Accounting Guidance presented in this document has been organized in Sections I through IV. Detailed journal entries are included to depict the methodology through the use of an illustrative example. This Accounting Guidance includes an illustrative model (Illustrative Commodity Model) to show the RPP settlement methodology with the IESO, and detailed journal entries for the commodity related revenue, expense and variance account transactions in distributors' general ledgers. Please refer to the attached

¹ Commodity sales accounts 4006-4055 and commodity cost accounts 4705 and 4707.

² Includes Class A customers, as well as Class B customers and the two subsets of (including both RPP Customers and non-RPP customers.customer subsets.

³ Embedded wholesale market participant customers are not billed either the electricity or the global adjustmentGA charge and by distributors as such customers settle directly with the IESO.

⁴Per OEB report: Per OEB report: Electricity Distributors' Deferral and Variance Account Review Initiative, Group 1 includes accounts that are cost pass-through or whose original balances were approved by the OEB in a previous proceeding.

updated OEB Illustrative Commodity Model for a summary of the updates made to this model, including a description of the different colour coding used in this document. This document was <u>previously</u> updated on May 1, 2023 to provide an update to the Accounting Guidance resulting from the implementation of the new optional ultra-low overnight (ULO) price plan.

This Accounting Guidance is beinghas been updated to reflect market rule amendments to the market rules expected from adopted by the Independent Electricity System Operator (IESO) resulting from related to the Market Renewal Program (MRP Market Rule Amendments). These amendments are expected), with the MRP being targeted by the IESO to be implemented ingo live on May 1, 2025 -. Pursuant to the MRP Market Rule Amendments market rule amendments, the Hourly Ontario Energy Price (HOEP) will be replaced with the by the sum of the day-ahead market (DAM) Ontario Zonal Price in the Day-Ahead Market (DAM OZP) plus and the Load Forecast Deviation Charge (LFDC). Adjustment (LFDA) in the renewed market under normal market conditions. When market conditions are not normal (e.g., DAM failure), the IESO will calculate the hourly price for non-dispatchable loads using only the real-time market Ontario Zonal Price (RTM OZP); i.e., LFDA would not apply. This Accounting Guidance applies under all market conditions.

On the fourth business day after the end <u>of the</u> settlement month, <u>the</u> estimated <u>LFDCLFDA</u> values for certain days will be provided <u>to distributors</u> by the IESO to be used for settlement purposes.

A brief description of the content included in each Section is as follows.

SECTION I:

Section I provides regulatory accounting guidance related to Account 1588 RSVAPower and Account 1589 RSVAGA. Specifically, Section I includes:

- Recording transactions related to Energy and GA revenues in Accounts 4006-4055
- Recording transactions related to Energy and GA expenses in cost accounts 4705 and 4707
- Calculating RPP settlements with the IESO including true-ups
- Recording variances in Accounts 1588 and 1589

SECTION II:

https://www.ieso.ca/en/Market-Renewal/Background/Market-Renewal-Program-Project-Status

Section II includes the guidance related to the filing of Accounts 1588 and 1589 in rate applications. Specifically, Section II deals with:

- "Principal Adjustments" to be included on the DVA Continuity Schedule for Account 1588
- "Principal Adjustments" to be included on the DVA Continuity Schedule for Account 1589
- Reconciling items to be reflected on the GA Analysis Workform

SECTION III:

Section III provides regulatory accounting guidance related to embedded generation energy transactions for:

- the Feed-In Tariff
- the Renewable Energy Standard Offer program
- the Hydroelectric Contract Initiative program

Guidance in Section III includes the derivation of settlement calculations, submissions to the IESO, as well as the recording of the resulting journal entries impacting Account 1588 Power.

SECTION IV:

Section IV provides guidance related to the submission of embedded generation data in the monthly reporting to the IESO.

SECTION I:- Regulatory Accounting Guidance related to Account 1588 RSVA_{Power} and Account 1589 RSVA_{GA}

Background

Account 1588 - RSVA_{Power} is used to record net differences between power sales accrued (i.e. unbilled revenue) and billed to Regulated Price Plan (RPP) and non-RPP customers, and power costs accrued and paid to the Independent Electricity System Operator (IESO), host distributor or embedded generator⁶.

Account 1589 - RSVA_{GA} is used to record net differences between Global Adjustment (GA) accrued (i.e. unbilled revenue) and billed to non-RPP customers, and GA costs accrued and paid to the IESO or host distributor relating to Class B non-RPP customers⁷.

Revenue and cost amounts are recorded in distributors' power and GA commodity pass-through revenue and cost General Ledger (GL) accounts.

Energy and GA Transactions Recorded in Revenue Accounts 4006-40558

The commodity⁹ revenue transactions for Power and GA billings are shown in this guidance for illustrative purposes.

Distributors must-Under the changes to reflect MRP, distributors are not required to track the DAM OZP and the LFDA separately as sub-accounts for account 4006-4055 – Sale of Electricity.

<u>Under the Standard Supply Service Code (SSSC), distributors must provide Standard</u> Supply Service¹⁰ to customers and bill non-RPP customers the spot market based-price for electricity prices based on the weighted average hourly energy price comprising of -DAM OZP plus the LFDC.

In addition, under the Standard Supply Service Code (SSSC), distributors must bill LFDA.¹¹ For RPP customers either the Standard, distributors must bill one of the

⁶ Accounting Procedures Handbook, Article 490.

⁷ Group B customers per the Electricity Act 1998, O.Reg. 429/04

⁸ See Accounting Procedures Handbook

⁹ The term "commodity" is used for both, energy and GA, and "energy" and "power" are used interchangeably in this document

¹⁰ As per the Standard Supply Service Code.

¹¹ The OEB's March 27th Notice of Code Amendment related to the MRP (EB-2024-0300) stated "the OEB is providing the following guidance: all distributors should use the term "Ontario Electricity Market Price" on non-RPP consumer electricity bills to reflect the combined DAM OZP and LFDA …".

standard Time of Use (TOU), two tier RPP, tiered or the Ultra-Low Overnight (ULO) price plan.12

Under the MRP Market Rule Amendments, distributors are not required to track DAM OZP and LFDC separately as sub-accounts for account 4006-4055 - Sale of Electricity.

The GA is billed to consumers in several different ways:

- For RPP customers, the GA is incorporated into the standard commodity prices set by the OEB, therefore there is no variance account for the GA.
- Customers who participate in the Ontario Industrial Conservation Initiative program are referred to as "Class A" customers. These customers are assessed GA costs through a peak demand factor that is based on the percentage their demand contributes to the top five Ontario system peaks. This factor determines a Class A customer's allocation for a year-long billing period that starts in July every year. As distributors settle with Class A customers based on the actual GA costs there is no resulting variance.
- "Class B" non-RPP customers pay the GA charge based on the amount of electricity they consume in a month (kWh). Class B non-RPP customers are billed GA based on the IESO published GA price. For Class B non-RPP customers, distributors track any difference between the billed amounts and actual costs in Account 1589 - RSVAGA.

The journal entries for transactions should be automatically generated by distributors' billing systems, and a distributor should record the unbilled revenue transactions based on its unbilled revenue processes.

The main Power and GA revenue transactions recorded include the following 13:

- a) Billing Journals
- b) Unbilled revenue transactions
- c) Short Term Load Transfers¹⁴.

¹² The OEB permits an RPP customer to opt out of the RPP price plan and pay the spot market price under the SSSC (DAM OZP plus LFDC priceLFDA) only where the customer has a meter that registers hourly consumption.

¹³ This Accounting Guidance does not include Short-term load transfer revenue transactions.

¹⁴ Short-term load transfers between distributors are typically for back-up power during outages and maintenance work. The distributor who supplies power to the adjacent distributor, records commodity pass-through revenue.

Energy and GA Transactions Recorded in Cost Accounts 4705 and 4707¹⁵

Costs for the commodity components of electricity service billed to distributors by the Independent Electricity System Operator (IESO) IESO are recorded in Accounts 4705 Power Purchased and 4707 Charges - Global Adjustment. 16

This Accounting Guidance focuses on the Power and GA commodity cost transactions that distributors pay either the IESO or their host distributor. The distributor records: the amounts invoiced by the IESO or host distributor, or an accrual for transactions for Power and GA costs not yet billed by the IESO or the host distributor, and the reversals of any accruals for prior months. The Accounting Guidance is provided for transactions based on the following IESO charge types (CT):

CT 1115 - Non-Dispatchable Load Energy Settlement Amount

CT 147 - Class A - Global Adjustment Settlement Amount

CT 148 - Class B - Global Adjustment Settlement Amount

CT 142 - Ontario Fair Hydro Plan Eligible RPP Consumer Discount Regulated Price Pan Settlement Amount

CT 1410 - Renewable Energy Standard Offer Program Settlement Amount

CT 1412 - Feed-In Tariff Program Settlement Amount

CT 1414 - Hydroelectric Contract Initiative Settlement

The main Power & GA cost transactions recorded include the following 17:

- a) Payment of IESO power bills
- b) IESO power bill accrual transactions
- c) Short-Term Load Transfers¹⁸

Distributors are not required to track DAM OZP and LFDC the LFDA separately in separate sub-accounts of account 4705 – Power Purchased.

¹⁵ See Accounting Procedures Handbook

¹⁶The IESO establishes the GA, which varies in accordance with market conditions. It is the difference between the market price and the sum of the costs paid to regulated and contracted generators and conservation and demand management (demand response) program costs.

¹⁷ This Accounting Guidance does not include Long-term and Short-term load transfer cost transactions.

¹⁸ Ibid note 14.

RPP Settlements Guidance

Distributors are required to make RPP settlement claims with the IESO¹⁹ for each trade month (i.e. calendar month). Through these claims, distributors will recover/return the differences between amounts billed to RPP customers for commodity costs, and amounts charged by the IESO to distributors based on the combined DAM OZP and LFDCLFDA plus GA. The IESO bills distributors for RPP settlement claims through CT 142, which distributors calculate and file with the IESO by the 4th business day after the month-end, based on estimated calendar month kWh consumption sales volumes and energy price including a combination of preliminary LFDCLFDA values and estimated LFDCLFDA values when the preliminary values are not available (typically in the last six days of the month). These consumption sales volumes, which are adjusted for losses, must coincide with the wholesale calendar month kWh volumes billed by the IESO to distributors.

Since initial RPP settlements must be made by the 4th business day after the trade month/calendar month being settled, distributors must make estimates for costs and revenues as the actual customer consumption volume data is not available until all billings have been completed. Likewise, the complete set of the preliminary LFDCLFDA values will not be available on day 4. As a result, distributors are expected to use the estimated LFDCLFDA values published by the IESO for these days when the preliminary LFDCLFDA values are not available -by day 4 when submitting the initial RPP settlement claims to the IESO.

Estimated Volume Data for Initial IESO RPP Settlement Claim

When calculating initial RPP settlement claims, estimates are made for the following kWh consumption volume data²⁰:

- 1. RPP customer kWh sales consumption volumes²¹ at each RPP rate point:
 - a) RPP Standard TOU
 - On-Peak
 - Mid-Peak
 - Off-Peak
 - b) RPP Two Tiers
 - Tier 1

¹⁹ The illustrative example focuses on settlements directly with the IESO. Settlements with a Host Distributor by an embedded distributor would be similar.

²⁰ Note, the determination of the volume data used in settlements is outside the scope of this Accounting Guidance.

²¹ Loss adjusted sales volumes data.

- Tier 2
- c) RPP ULO
 - ULO On-peak
 - ULO Mid-peak
 - ULO Weekend Off-peak
 - ULO Ultra-Low Overnight
- 2. Non-RPP customer kWh sales consumption volumes

The aggregate of each of the RPP and non-RPP sales consumption volumes are also to be used to allocate the initial GA costs between Accounts 4705 and 4707²².

Rate/Pricing and Unit Cost Data for Initial IESO RPP Settlement Claim

The following rates/pricing and unit cost data are to be used by distributors when performing initial RPP settlement calculations:

- a) Each of the three RPP Standard TOU periods:
 - On-Peak
 - Mid-Peak
 - Off-Peak
- b) Each of the two RPP Tiers
 - Tier 1
 - Tier 2
- c) Each of the four RPP ULO periods:
 - ULO On-Peak
 - ULO Mid-Peak
 - ULO Weekend Off-Peak
 - ULO Ultra-Low Overnight
- d) Estimated Average Energy Price for RPP customers
- e) GA 2nd Estimate
- f) DAM OZP and a combination of preliminary and estimated LFDCLFDA values

²² Note the sum of the RPP and non-RPP kWh consumption volumes must correspond with the total volumes of energy purchased from the IESO. Differences should only relate to unaccounted for energy (i.e. losses).

Distributors must use the GA 2nd estimate price in the initial RPP settlement claim on day 4 after month-end, since the actual GA price is not known until the IESO issues its invoice for the calendar month.

IESO RPP Settlement True-Up Claims

Actual data must be used to perform RPP settlement true-up claims with the IESO once it is available. The most recent initial RPP settlement claim for the trade/calendar month must be reversed and an updated RPP settlement claim must be calculated. The net difference between the most recent RPP settlement claim and the updated RPP settlement claim must be trued up with the IESO through an adjustment made to the RPP settlement claim the next month.

Two RPP settlement true-up claims are to be performed²³:

- a) The first true-up is done in the 1st month following the initial RPP settlement claim. The first true-up relates to the update of the GA 2nd estimate price with the actual GA price.²⁴ The first true-up also updates the estimated DAM OZP and LFDCLFDA values used in the initial RPP settlement with the final energy price charged by the IESO comprising DAM OZP and LFDCLFDA²⁵.
- b) The second true-up is done once the actual kWh sales volumes for RPP settlements are known. Actual kWh volumes should be known no later than the third month after the trade/calendar month, with the majority of distributors having actual kWh sales volumes by the end of the second month. The RPP variances from the true-up of the volumes to the actual are to be claimed from the second true-up that is included in the 2nd or 3rd month following the initial RPP settlement claim.

Monthly RPP settlements claims with the IESO will be made up of three components:

- a) The initial RPP settlement claim with the IESO for the current trade/calendar month, 4 business days after the end of the current month.
- b) First true-up for the GA rate, and Power price including the true-up of <u>LFDCLFDA</u> for the previous month.
- c) Second true-up for the actual kWh sales volumes for either two months or three months prior, depending on when a distributor has actual data available.

Re-Issued: June 11, 2024April 28, 2025

²³ Some distributors may perform additional RPP settlement true-ups. This is acceptable, as long as the final RPP settlement true-up is based on actual consumption volumes. In addition, when distributors seek disposition of the balances of the commodity pass through accounts, all RPP settlement true-up amounts must be reflected in the balances for the year to which they relate.

²⁴ The actual GA price will be based on the total billed CT 148 on the IESO bill divided by the aggregate Class B volumes.

²⁵ Settlement will be made based upon actual amounts billed by the IESO for DAM OZP and LFDCLFDA. On business day 4, an estimated DAM OZP and LFDCLFDA are available which will be trued-up in the following month when the actual amount billed for DAM OZP and LFDCLFDA are known.

The OEB requires distributors to true-up all elements of the revenues and expenses used for RPP settlements which ultimately impact Account 1588 - RSVAPower, and Account 1589 - RSVAGA. Timely true-ups are necessary to ensure that the variances attributable to RPP and non-RPP customers are minimized, and the amounts that are accumulated are done so in the correct commodity account, and are then subsequently disposed to the correct group of customers. Distributors are not required to track the impacts to Account 1588 arising from the differences between the preliminary LFDCLFDA rates used for customer billings and the LFDA values as part of the amounts billed by the IESO ferunder CT 1115.

In Tab "Variances in ac 1588" of the updated Illustrative Commodity Model, two new tables are added to quantify the energy variances that are included in Account 1588 for records—keeping purposes. While the quantification tables are not required to be filed with the OEB at this time, these tables assist the distributors in explaining the 1% threshold test in Account 1588. These two new tables are as follows:

Table 42: Calculated price variance for the distributors' non-RPP customers' commodity due to the difference between the billing of preliminary values and the amount billed by the IESO for CT 1115 – Non-RPP

Table 43: Calculated price variance for the estimated embedded generation contracts that distributors are required to settle with the IESO between the settled amount using any estimated values and the billed values embedded in the IESO invoices for CT 1115 - Embedded Generation

Note that actual calendar month customer kWh sales volumes adjusted for the relevant Total Loss Factor (TLF) will not be the same as purchased volumes from the IESO. Differences exist between actual system losses and TLF billed to customers. The resulting differences are defined as unaccounted for energy (UFE) and such differences will be tracked in Account 1588 - RSVAPower and Account 1589 - RSVAGA. Actual calendar month kWh consumption sales volumes for RPP and non-RPP customers must be used to update the apportionment of the wholesale kWh purchase volumes to the appropriate commodity variance account. Once actual data is available, distributors are to journalize the differences between the two cost accounts 4705 and 4707.

Implementation Matters

The update to the Accounting Guidance related to the MRP is applicable to distributors once the MRP Market Rule Amendments have been implemented on May 1, 2025.

Re-Issued: June 11, 2024April 28, 2025

Illustrative RPP Settlement and Accounting Transactions Example:

The OEB presents a comprehensive example to illustrate how the costs and revenues impacting Accounts 1588 – RSVAPower and 1589 – RSVAGA should be recorded in a distributor's accounts to ensure the accuracy of the two commodity pass-through variance account balances.

The OEB has created a spreadsheet model (Illustrative Commodity Model) to illustrate the methodology that the distributors are required to employ for RPP Settlements and for recording journal entries in the GL. The focus of this example is commodity pass-through Accounts 4705 Power Purchased and 4707 Charges – GA²⁶. The Illustrative Commodity Model includes the following separate tabs:

- Data for settlement & 1st true-up
- RPP settlement & 1st true-up
- Data for 2nd true-up
- RPP 2nd true-up
- RPP vs non-RPP true-up Journal Entry
- Rate Application Related
- Variances in ac 1588
- Final RSVA Balances
- Journal Entries
- T-Accounts

The-Illustrative Commodity Model is intended to assist distributors in their RPP settlements with the IESO and for recording monthly commodity accounting transactions.

The example below (replicated from the Illustrative Commodity Model) shows the various journal entries required by distributors on a monthly basis to record the commodity flow-through transactions. The example data is for the month of -December 2025. All supporting data and calculations from the Illustrative Commodity Model are provided for each journal entry.

Journal Entry #1 (for calculations, see Table 6 later in this Accounting Guidance)

Accrue Account 4705 – Power Purchased and Account 4707 – Charges GA based on estimated wholesale volumes purchased for RPP²⁷ and non-RPP customers, 2nd

12

Ontario Energy Board Accounting Procedures Handbook Update

²⁶ Illustrative revenue transactions have been provided; however, such transactions have been adapted to enable the isolation of a single consumption month of commodity flow through transactions.

²⁷ Distributor may use a methodology that is best suited for obtaining best estimates of monthly volumes at each RPP rate.

estimate for GA price, and estimated DAM OZP and LFDCLFDA prices. This entry is focused on the commodity cost accounts. However, distributors are expected to accrue other commodity pass-through costs to the appropriate USoA accounts that they are invoiced by the IESO or their host distributor. This entry is an important aspect of accrual accounting. All distributors are expected to be accruingaccrue the cost of power bill each month. For those distributors that leave their books open until the IESO or host distributor bill for the month comes in, this entry would be reversed in the same month as accrued, with the IESO or host distributor bill being recorded in the same month as well. This is one of the key regular month-end entries distributors should make because the information established when performing RPP Settlement claims with the IESO should be used in this accrual entry.

The initial RPP settlement amount (CT 142) is based on the settlement amounts submitted by the distributors on business day 4 after month-end (Table 19). The initial RPP settlement is based on estimated RPP kWh volumes at each Standard TOU price, each two-tiered price, and each ULO price. The GA price used is the 2nd estimate (best estimate available at the time). DAM OZP and LFDCLFDA hourly prices are based on the final prices, preliminary prices or estimated prices provided by IESO, as applicable. Weighted average price is to be calculated by the distributor based on these prices. ²⁸

Total estimated Class B RPP and non-RPP kWh volumes used for RPP settlement purposes should not be materially different from the purchased volumes from the IESO, other than UFE differences²⁹.

The entry below is the monthly entry to record power expense accruals for December. This entry is to be reversed in January. Actual expenses would be recorded when the IESO invoice is received in January.

Tables 1-6 and 19 later in this Accounting Guidance provide the data and the supporting calculations for JE #1 below.

Ontario Energy Board Accounting Procedures Handbook Update

²⁸ The estimated and preliminary settlement statement amounts from the IESO for DAM OZP and LFDA used in the illustrative example are estimated amounts. Distributors should calculate distributor-specific weighted average amounts.

²⁹ UFE is the difference, in volumes and amounts, related to actual system losses and the aggregate of Total Losses billed to customers.

Description Dr. Account 4705 - Power Purchased from Embedded Generators ¹	ċ	DR	CR
Dr. Account 4705 - Power Purchased from Embedded Generators ¹	¢		
	Ş	5,200,000	
Dr. Account 4705 - Power Purchased (CT 1115)	\$	15,968,100	
Dr. Account 4705 - Power Purchased - RPP GA Charges (CT 148)	\$	17,707,500	
Dr. Account 4707 - GA Charges - Class A non-RPP (CT 147)	\$	1,850,000	
Dr. Account 4707 - GA Charges - Class B non-RPP (CT 148)	\$	21,642,500	
Cr. Account 4705 - Power Purchased (CT 142)			\$ (2,167,665
Cr. Account 4705 - Power Purchased (CT 1412)			\$ 4,965,699
Cr. Account 2256 - IESO Accounts Payable			\$ 59,570,066
	\$	62,368,100	\$ 62,368,100

Journal Entry #2 (for calculations, see Tables 7 & 8 later in this Accounting Guidance)

Accrue billed/unbilled³⁰ revenues are based on estimated RPP and Non-RPP kWh. This entry combines billed and unbilled revenue for illustrative purposes. Although this example is focused only on the commodity accounts, distributors are expected to record unbilled revenue for all components of the invoices to customers which have not been invoiced by the end of each month.

Distributors already have billing systems and processes in place to record the Billing Journal entries that get allocated to the various Revenue, Accounts Receivable and other USoAs.

As stated above, distributors are expected to be performing unbilled revenue accruals on a monthly basis. The unbilled revenue entry is an important aspect of accrual accounting. Distributors must accrue all revenues (all components of the customer bills) they expect to invoice their customers, embedded distributors, and short term load transfers³¹ for all energy and demand consumed but not billed and recorded in the accounts, by the end of each month. All appropriate USoAs are to be used for the unbilled revenue accrual, i.e. the same revenue accounts that are used for billing purposes.

31 Ibid. Note 13

³⁰ For simplicity, the net of billed sales less prior month unbilled revenue, plus current month's unbilled revenue have been combined in the example, since the net of the three entries would be summed to provide information for the estimated revenues which would be used for settlement purposes.

The GA price used in this example is the 1st estimate. However, if the distributor uses the GA 2nd estimate and/or the GA actual price for billing then this entry should be made using the appropriate price(s). The GA price used for unbilled revenue purposes must be at the same price for which customers will ultimately be invoiced³².

The entry below (JE #2) is a monthly accrual entry for unbilled revenues. The December 2025 entry is to be reversed in January 2026.

December 31, 2025		
JE #2 - Revenue Estimate		
Description	DR	CR
Dr. Accounts Receivable	\$ 67,050,066	
Cr. Billings Energy Sales Accounts 4006-4055 RPP	•	5 27,204,000
Cr. Billings Energy Sales Accounts 4006-4055 non-RPP		8,873,566
Cr. Billings Energy Sales Accounts 4006-4055 Class A non-RPP GA		5 1,850,000
Cr. Billings Energy Sales Accounts 4006-4055 Class B non-RPP GA		5 29,122,500
	\$ 67,050,066	67,050,066

To accrue billings minus the previous months unbilled revenue plus the current month's unbilled revenues implicit in GL 4006 - 4055 for the month. See JE #5 for reversal entry in January 2026. The revenue estimate is shown as a single entry for illustrative purposes. Billing entries would come from daily Billing Journal transactions and the other components would be from the January 2026 month-end unbilled revenue accruals and the reversal of the December 2025 unbilled revenue accruals would be the remaining two journal entry sources.

Journal Entry #3

Record the monthly RSVA entry for Accounts 1588 and 1589 as per the regulatory requirements in APH Article 490. An entry to Account 1588 could be required depending on whether a distributor accrues any differences between Revenue and Cost of Power in its month-end entries. This is a standard entry that distributors should already be doing as part of their month end processes. See T-Account tab in the Illustrative Commodity Model, entries "a" and "b" in the notes column.

Ontario Energy Board Accounting Procedures Handbook Update

³² Where a distributor uses the actual GA price for billing, and the actual GA price is not available when the unbilled revenue is booked, the distributor should use the most current pricing information available for unbilled revenue purposes. The difference between unbilled and actual GA would need to be reflected in the balance of the account for the year to which it relates.

December 31, 2025				
JE #3 - December RSVA Entry				
Description		DR		CR
Dr. Billings Energy Sales Accounts 4006-4055 Sub-account GA	\$	7,480,000		
Cr. Account 1589 RSVA GA			\$	7,480,000
	\$	7,480,000	\$	7,480,000
To record the monthly RSVA entry for December 2025. No entry to Accoun	t 1588 as rev	enues and cost	s are	e equal.

Journal Entry #4

Record the reversal entry for cost of power accruals.

January 1, 2026		
JE #4 - IESO Cost of Power Reversal		
Description	DR	CR
Dr. Account 4705 - Power Purchased (CT 142)	\$ (2,167,665)	
Dr. Account 4705 - Power Purchased (CT 1412)	\$ 4,965,699	
Dr. Account 2256 - IESO Accounts Payable	\$ 59,570,066	
Cr. Account 4705 - Power Purchased from Embedded Generators		\$ 5,200,000
Cr. Account 4705 - Power Purchased (CT 1115)		\$ 15,968,100
Cr. Account 4705 - Power Purchased - RPP GA Charges (CT 148)		\$ 17,707,500
Cr. Account 4707 - GA Charges - Class A non-RPP (CT 147)		\$ 1,850,000
Cr. Account 4707 - GA Charges - Class B non-RPP (CT 148)		\$ 21,642,500
	\$ 62,368,100	\$ 62,368,100
To reverse JE #1 cost of power accrual.	 	

Journal Entry #5

Record the reversal entries for revenue billings and accruals.

Re-Issued: June 11, 2024 April 28, 2025

January 1, 2026		
JE #5 - Reversal of Revenue Estimate Accrual		
Description	DR	CR
Dr. Billings Energy Sales Accounts 4006-4055 RPP	\$ 27,204,000	
Dr. Billings Energy Sales Accounts 4006-4055 non-RPP	\$ 8,873,566	
Dr. Billings Energy Sales Accounts 4006-4055 Class A non-RPP GA	\$ 1,850,000	
Dr. Billings Energy Sales Accounts 4006-4055 Class Binon-RPP GA	\$ 29,122,500	
Cr. Accounts Receivable	Ş	67,050,066
	\$ 67,050,066	67,050,066

To reverse revenue related accrual per JE #2. For illustrative purposes, the entire JE #2 is shown as a reversal, in practice, only the unbilled revenue journal entry from December 2025 would be reversed.

Re-Issued: June 11, 2024April 28, 2025

Journal Entry #6 (for calculations, see Tables 15 & 19)

Upon receiving the IESO invoice on the 10th business day after the month-end, record IESO CT 1115, CT 147, CT 148, CT 142, and CT 1412³³. Many distributors are already booking their IESO bill as shown in this journal entry for the commodity pass-through charges. However, for those distributors that are not, they are expected to follow this guidance. Please review Table 15 for an example supporting this journal entry. Also, Table 19 provides the detailed calculation for the determination of the CT 142 amount, which is the initial RPP settlement claim. Note the underpinning data and calculations to determine the RPP settlements amounts include using estimated proportions for RPP and non-RPP, and 2nd estimate for GA price.

JE #6 records the actual IESO invoice.

January 15, 2026		
JE #6 - IESO Cost of Power Invoice		
Description	DR	CR
Dr. Account 4705 - Actual Payments to Embedded Generators ²	\$ 5,200,000	
Dr. Account 4705 - Power Purchased (CT 1115)	\$ 16,239,300	
Dr. Account 4707 - GA Charges - Class A non-RPP (CT 147)	\$ 1,980,000	
Dr. Account 4705 - Power Purchased - RPP GA Charges (CT 148)	\$ 19,890,799	
Dr. Account 4707 - GA Charges - Class B non-RPP (CT 148)	\$ 24,310,976	
Cr. Account 4705 - Power Purchased (CT 142)		\$ (2,167,665)
Cr. Account 4705 - FIT program settlement amount (CT 1412)		\$ 4,965,699
Cr. Account 2256 - IESO Accounts Payable		\$ 64,823,041
	\$ 67,621,075	\$ 67,621,075

To record Actual charges re. CT 147, CT 148, CT 1115, CT 142, and CT 1412 on IESO invoice (on 10th business day of January 2026) into Power Purchased and actual GA charges based on estimated RPP/Non-RPP proportions. 2 Payments to Embedded Generators included for illustrative purposes; these payments would actually be negative billed through a distributors billing system, with payments to embedded generators.

Journal Entry #7 (for calculations see Tables 19 – 21)

Perform updated calculations for the RPP settlement true-up based on the actual GA price, the actual amounts billed by the IESO for DAM OZP and LFDCLFDA, and power amount billed and kWh volume data per the IESO or host distributor invoice received in January. The amount calculated in Table 20 is the updated RPP settlement amount for

Ontario Energy Board Accounting Procedures Handbook Update

³³ Distributors may have other commodity charges on their IESO or host distributor invoices. See embedded generator accounting guidance provided.

December consumption based on total actual wholesale kWh, actual GA prices³⁴, actual billed amounts for DAM OZP and LFDCLFDA by the IESO, and updated estimated energy prices. RPP total kWh sales volumes are estimated, as is the kWh consumption at each RPP price. The difference between CT 142 on the January invoice and the updated amount is a credit of \$2,297,090 recorded in January and settled with the IESO or host distributor on business day 4 of February 2026. Table 21 provides the true up values and kWh volumes to be included with the January RPP Settlement Claim. This is a key monthly true-up entry to be booked each month for the previous month.

DR		CR
2,297,090		
		2,297,090
\$ 2,297,090	\$	2,297,090
\$	2,297,090	2,297,090

To record RPP Settlement 1st true-up for CT 142 on business day 4 of February 2026 for the difference between GA 2nd Estimate price and GA Actual price (based on CT 148 total amount) and for actual wholesale kWh volumes.

Data for Settlements and 1st True-up

Data for Initial RPP Settlement based on Estimates on Day 4 January 6, 2026:

Table 1: Wholesale Volume data used for Cost of Power Accrual:

	GA RPP/non-		
	RPP Ratios	GA Volumes	Energy Volumes
AQEW ¹		527,000,000	527,000,000
Embedded Generation ²		8,000,000	8,000,000
Class A customer Volumes for GA (TLF included)		(35,000,000)	
Load transfers			
Other			
	_	500,000,000	535,000,000
Estimated RPP Quantity Proportion	45.00%	225,000,000	225,000,000
Estimated non-RPP Quantity Proportion	55.00%	275,000,000	310,000,000
Wholesale kWh Volumes	100.00%	500,000,000	535,000,000

Notes for Table 1:

¹ Allocated Quantity of Energy Withdrawn (AQEW) is the aggregate kWh energy withdrawn by a distributor from the transmission grid based on quantities as per delivery point energy totalization tables. The volumes purchased for GA in Table 1 are different from the volumes for energy as Class A customers are charged GA through a separate CT.

Ontario Energy Board Accounting Procedures Handbook Update

² The aggregate kWhs generated by embedded generators in the distributor's service territory during the month, net of generated quantities injected into the transmission grid.

³⁴ Total CT 148 amount divided by total Class B volumes for GA.

	Estimated %	kWh Volumes
Tier 1	2.22%	5,000,000
Tier 2	3.11%	7,000,000
Standard TOU Off-peak	42.22%	95,000,000
Standard TOU Mid-peak	20.89%	47,000,000
Standard TOU On-peak	26.22%	59,000,000
ULO Weekend Off-peak	2.22%	5,000,000
ULO Mid-peak	0.89%	2,000,000
ULO On-peak	0.44%	1,000,000
ULO Ultra-Low Overnight	1.78%	4,000,000
	100.00%	225,000,000

Table 3: Estimated Retail Volume Revenue Data (TLF Included)³

	RPP/non-RPP		
Estimated Retail Revenue Data (Net of Retail Billed/Unbilled)	Ratios	GA Volumes 500,000,000	Energy Volumes 535,000,000
Estimated RPP Quantities	45.00%	225,000,000	225,000,000
Estimated non-RPP Quantities	55.00%	275,000,000	310,000,000
Estimated Retail Revenue kWh Volumes	100.00%	500,000,000	535,000,000

Notes for Table 3:

Table 4: Estimated RPP Revenue Volume and Price Data

	Estimated %	kWh Volumes	RPP Price/kWh
Tier 1	2.22%	5,000,000	\$ 0.1030
Tier 2	3.11%	7,000,000	\$ 0.1250
Standard TOU Off-peak	42.22%	95,000,000	\$ 0.0870
Standard TOU Mid-peak	20.89%	47,000,000	\$ 0.1220
Standard TOU On-peak	26.22%	59,000,000	\$ 0.1820
ULO Weekend Off-peak	2.22%	5,000,000	\$ 0.0870
ULO Mid-peak	0.89%	2,000,000	\$ 0.1220
ULO On-peak	0.44%	1,000,000	\$ 0.2860
ULO Ultra-Low Overnight	1.78%	4,000,000	\$ 0.0280
	100.00%	225,000,000	

Re-Issued: June 11, 2024April 28, 2025 Effective: May 1, 2025MRP go live date

³ Total estimated Class B RPP & non-RPP kWh volumes used for RPP settlement purposes must be consistent with purchased volumes from the IESO, other than UFE difference, for the month.

Table 5: Commodity Price Data:

	Wholesale Price		
Commodity Prices	ре	er kWh	
Estimated Average Energy Price for RPP customers	\$	0.0326	
Estimated Average Energy Price for non-RPP customers	\$	0.0286	
GA 1st estimate	<u>\$</u>	0.1059	
GA 2nd estimate	\$	0.0787	

Estimated DAM OZP	\$ 0.0300
Estimated Load Forecast Deviation Charge (LFDC)	\$ 0.0003

Table 5: Commodity Price Data:

	Wholesale Price	
Commodity Prices	ре	er kWh
Estimated Average Energy Price for RPP customers	\$	0.0326
Estimated Average Energy Price for non-RPP customers	\$	0.0286
GA 1st estimate	\$	0.1059
GA 2nd estimate	\$	0.0787

Estimated DAM OZP	\$ 0.0300
Estimated Load Forecast Deviation Adjustment (LFDA)	\$ 0.0003

Commodity Cost of Power Accrual:

Table 6: Commodity Cost of Power Accrual

	Co	st/kWh	kWh Volumes	Amount
Estimated Payments to Embedded Generators - 4705 ⁴	\$	0.6500	8,000,000	\$ 5,200,000
Charge Type 1115 - 4705	\$	0.0303	527,000,000	15,968,100
Charge Type 147 - non-RPP Class A - 4707 ⁵				\$ 1,850,000
Charge Type 148 - RPP - 4705	\$	0.0787	225,000,000	\$ 17,707,500
Charge Type 148 - non-RPP Class B - 4707	\$	0.0787	275,000,000	\$ 21,642,500
Charge Type 142 - RPP - 4705 - RPP Settlement - Day 4 Settlement				\$ 2,167,665
Charge Type 1412 - FIT Program Settlement Amount - 4705 ⁶	\$	(0.6207)	8,000,000	\$ (4,965,699)
Commodity cost of power accrual				\$ 59,570,066
		Average	Unit Cost of Energy	\$ 0.0303

Notes for Table 6:

 $^{^{\}rm 4}$ Based on the aggregate amounts to be paid to the embedded generator.

Estimated Net Accrued & Billed Revenue from RPP & non-RPP Customers:

Table 7: RPP Commodity Revenue

Tier 2 \$ 0.1250 7,000,000 \$ 875,000	
Tier 2 \$ 0.1250 7,000,000 \$ 875,000	mes Amount
	00,000 \$ 515,000
Chandard TOU Off made	00,000 \$ 875,000
Standard TOU Off-peak \$ 0.0870 95,000,000 \$ 8,265,	00,000 \$ 8,265,000
Standard TOU Mid-peak \$ 0.1220 47,000,000 \$ 5,734,	00,000 \$ 5,734,000
Standard TOU On-peak \$ 0.1820 59,000,000 \$ 10,738,	00,000 \$ 10,738,000
ULO Weekend Off-peak \$ 0.0870 5,000,000 \$ 435,	00,000 \$ 435,000
ULO Mid-peak \$ 0.1220 2,000,000 \$ 244,	00,000 \$ 244,000
ULO On-peak \$ 0.2860 1,000,000 \$ 286,	00,000 \$ 286,000
ULO Ultra-Low Overnight \$ 0.0280 4,000,000 \$ 112,000	00,000 \$ 112,000
Total Estimated Revenue 225,000,000 \$ 27,204,	00,000 \$ 27,204,000

Table 8: non-RPP Energy and GA Revenue Accrual

	Co	st/kWh	kWh Volumes	Amount
Estimated non-RPP Energy Revenue	\$	0.0286	310,000,000	\$ 8,873,566
Estimated Class A non-RPP GA Revenue at PDF			· · ·	\$ 1,850,000
Class B non-RPP GA Revenue at 1st estimate	\$	0.1059	275,000,000	\$ 29,122,500
			<u>.</u>	\$ 39,846,066

Table 9: Estimated average unit cost of power sold for RPP & non-RPP for Initial Settlement

	Co	st/kWh	kWh Volumes	Amount
Estimated RPP power sales volumes and revenues	\$	0.0326	225,000,000	\$ 7,328,835
Estimated Non-RPP power sales volumes and revenues	\$	0.0286	310,000,000	\$ 8,873,566
	\$	0.0303	535,000,000	\$ 16,202,401

Table 9A: Estimated average unit cost of power purchased for RPP & non-RPP for	or Initial Settlen	nent		
	Co	st/kWh	kWh Volumes	Amount
Estimated RPP power purchases volumes and costs	\$	0.0326	225,000,000	\$ 7,328,835
Estimated Non-RPP power purchases volumes and costs	<u>*</u> \$	0.0286	310,000,000	\$ 8,873,566
	\$	0.0303	535,000,000	\$ 16,202,401

Estimated average unit prices of power for RPP and non-RPP for settlement (Table 9) are typically different because the load profiles for each group of customers are different. Non-RPP customers load profiles in general have more off peak consumption than RPP customers do.

Re-Issued: June 11, 2024 April 28, 2025

⁵ Class A is the sum of amounts for each Class A customer as calculated by multiplying the customer specific peak demand factor by the provincial actual total GA dollars.

⁶ Based on difference between amounts paid to the embedded generator and the wholesale market cost of power amount to be used in embedded generator settlement with the IESO.

Data for 1st True up of RPP Settlement based on Actual IESO Invoice on February 6, 2026:

Table 10: Wholesale Volume data per IESO Power Bill:

	GA RPP/non-		
	RPP Ratios	GA Volumes	Energy Volumes
AQEW		527,250,000	527,250,000
Embedded Generation		8,000,000	8,000,000
Class A customer Volumes for GA (TLF included)		(35,000,000)	
Load transfers			
Other			
	_	500,250,000	535,250,000
Estimated RPP Quantity Proportion	45.00%	225,112,500	225,112,500
Estimated non-RPP Quantity Proportion	55.00%	275,137,500	310,137,500
Wholesale kWh Volumes	100.00%	500,250,000	535,250,000

Table 11: Updated estimated Volumes purchased for RPP Customers (TLF Included)

	Estimated %	kWh Volumes
Tier 1	2.22%	5,002,500
Tier 2	3.11%	7,003,500
Standard TOU Off-peak	42.22%	95,047,500
Standard TOU Mid-peak	20.89%	47,023,500
Standard TOU On-peak	26.22%	59,029,500
ULO Weekend Off-peak	2.22%	5,002,500
ULO Mid-peak	0.89%	2,001,000
ULO On-peak	0.44%	1,000,500
ULO Ultra-Low Overnight	1.78%	4,002,000
	100.00%	225,112,500

Table 12: Estimated Retail Volume Revenue Data (TLF Included)

	RPP/non-RPP		
Estimated Retail Revenue Data (Net of Retail Billed/Unbilled)	Ratios	GA Volumes 500,000,000	Energy Volumes 535,000,000
Estimated RPP Sales Quantities	45.00%	225,000,000	225,000,000
Estimated non-RPP Sales Quantities	55.00%	275,000,000	310,000,000
Estimated Retail Revenue kWh Volumes	100.00%	500,000,000	535,000,000

Re-Issued: June 11, 2024 April 28, 2025

Table 13: Estimated RPP Revenue Volume and Price Data

	Actual %	kWh Volumes	RPP Price/kWh
Tier 1	2.22%	5,000,000	\$ 0.103
Tier 2	3.11%	7,000,000	\$ 0.125
Standard TOU Off-peak	42.22%	95,000,000	\$ 0.087
Standard TOU Mid-peak	20.89%	47,000,000	\$ 0.122
Standard TOU On-peak	26.22%	59,000,000	\$ 0.182
ULO Weekend Off-peak	2.22%	5,000,000	\$ 0.087
ULO Mid-peak	0.89%	2,000,000	\$ 0.122
ULO On-peak	0.44%	1,000,000	\$ 0.286
ULO Ultra-Low Overnight	1.78%	4,000,000	\$ 0.028
	100.00%	225,000,000	

Table 14: Commodity Price Data:

	Whole	esale Price	s		
Commodity Prices	р	er kWh			
Estimated Average Energy Price for RPP customers	\$	0.0331			
mated Average Energy Price for non-RPP customers ⁷	\$	0.0286			
GA 1st estimate	<u>\$</u>	0.1059			
GA 2nd estimate	\$	0.0787			
s B - GA actual ⁸	\$	0.0871			GA Posted Price
s B - GA actual IESO billed ⁹	\$	0.0884	\$	44,201,775	GA Billed by IESO CT 148
Preliminary Settlement Statement DAM OZP IESO	\$	0.0300			
Preliminary Settlement Statement Load Forecast Deviation Charge (LFDC)	\$	0.0007			

Table 14: Commodity Price Data:

	Who	olesale Prices		
Commodity Prices		per kWh		
Estimated Average Energy Price for RPP customers	\$	0.0331		
nated Average Energy Price for non-RPP customers ⁷	\$	0.0286		
GA 1st estimate	\$	0.1059		
GA 2nd estimate	\$	0.0787		
s B - GA actual ⁸	\$	0.0871		GA Posted Price
s B - GA actual IESO billed ⁹	\$	0.0884	\$ 44,201,775	GA Billed by IESO CT 148
Preliminary Settlement Statement DAM OZP IESO	\$	0.0300		
Preliminary Settlement Statement Load Forecast Deviation Adjustment (LFDA)	\$	0.0007		_

Notes for Table 14:

Re-Issued: June 11, 2024April 28, 2025

⁷ Unit energy price for Class B non-RPP customers remains the same until actual sales data available.

⁸ Where there is a difference between the Class B GA actual posted price and the Charge Type 148 – Class B GA Actual IESO billed price, then such difference should be confirmed with the IESO.

⁹ Actual GA billed price based on actual charges for CT 148 on IESO invoice divided by actual wholesale volumes.

Table 15: Commodity Cost of Power Billed by IESO					
		Cost/kWh	kWh Volumes		Amount
Actual Payments to Embedded Generators - 4705		\$ 0.6500	8,000,000	\$	5,200,000
Charge Type 1115 - 4705		\$ 0.0308	527,250,000		16,239,300
Charge Type 147 - non-RPP Class A - 4707 ¹⁰				\$	1,980,000
Charge Type 148 - RPP - 4705		\$ 0.0884	225,112,500	\$	19,890,799
Charge Type 148 - non-RPP - 4707		\$ 0.0884	275,137,500	\$	24,310,976
Charge Type 142 - RPP - 4705 - RPP Settlement - Initial Settlement Amount1:	1			\$	2,167,665
Charge Type 1412 - FIT Program Settlement Amount - 4705		\$ (0.6207)	8,000,000	\$	(4,965,699)
Actual cost of power				\$	64,823,041
		Average Un	it Cost of Energy	\$	0.0308
Table 15: Commodity Cost of Power Billed by IESO		Cost/kWh	kWh Volumes		A
Actual Payments to Embedded Generators - 4705	\$	0.6500	8,000,000	۲	Amount 5,200,000
Charge Type 1115 - 4705	\$	0.0308	527,250,000	Ş	16,239,300
Charge Type 147 - non-RPP Class A - 4707 ¹⁰	Ψ.	0.0000	32.,230,000	\$	1,980,000
Charge Type 148 - RPP - 4705	\$	0.0884	225,112,500	\$	19,890,799
Charge Type 148 - non-RPP - 4707	\$	0.0884	275,137,500	\$	24,310,976
Charge Type 142 - RPP - 4705 - RPP Settlement - Initial Settlement Amount 11				\$	2,167,665
Charge Type 1412 - FIT Program Settlement Amount - 4705	\$	(0.6207)	8,000,000	\$	(4,965,699)
Actual cook of names					
Actual cost of power				\$	64,823,041

Notes for Table 15:

Updated Estimated Net Accrued & Billed Revenue from RPP & non-RPP Customers:

Table 16: RPP Commodity Revenue

		RPP		
	Pri	ce/kWh	kWh Volumes	Amount
Tier 1	\$	0.1030	5,000,000	\$ 515,000
Tier 2	\$	0.1250	7,000,000	\$ 875,000
Standard TOU Off-peak	\$	0.0870	95,000,000	\$ 8,265,000
Standard TOU Mid-peak	\$	0.1220	47,000,000	\$ 5,734,000
Standard TOU On-peak	\$	0.1820	59,000,000	\$ 10,738,000
ULO Weekend Off-peak	\$	0.0870	5,000,000	\$ 435,000
ULO Mid-peak	\$	0.1220	2,000,000	\$ 244,000
ULO On-peak	\$	0.2860	1,000,000	\$ 286,000
ULO Ultra-Low Overnight	\$	0.0280	4,000,000	\$ 112,000
Total Actual Revenue			225,000,000	\$ 27,204,000

Re-Issued: June 11, 2024 April 28, 2025

¹⁰ Actual GA billed price based on actual charges for CT 147 on IESO invoice.

¹¹ This is the initial RPP settlement amount.

Table 17: Updated non-RPP Energy and GA Revenue Accrual

	Co	st/kWh	kWh Volumes	Amount
Estimated non-RPP Energy Revenue	\$	0.0286	310,000,000	\$ 8,873,566
Actual Class A non-RPP GA Revenue at PDF				\$ 1,980,000
Class B non-RPP GA Revenue at 1st estimate	\$	0.1059	275,000,000	\$ 29,122,500
				\$ 39,976,066

Table 18: Updated Estimated Average unit cost of power sold for RPP & non-RPP for 1st True-up

	Co	st/kWh	kWh Volumes	Amount 12
Updated Estimated RPP power sales volumes and revenues	\$	0.0331	225,000,000	\$ 7,452,502
Updated Estimated Non-RPP power sales volumes and revenues	\$	0.0286	310,000,000	\$ 8,873,566
	\$	0.0305	535,000,000	\$ 16,326,068

Table 18A: Updated actual Average unit cost of power purchased for RPP & n	on-RPP	for 1st Tru	ıe-up	
	Co	st/kWh	kWh Volumes	Amount
Actual RPP power purchases volumes and costs	\$	0.0331	225,112,500	\$ 7,456,229
Actual Non-RPP power purchases volumes and costs	\$	0.0291	310,137,500	\$ 9,017,372
	\$	0.0308	535,250,000	\$ 16,473,601

Notes for Table 18:

Re-Issued: June 11, 2024 April 28, 2025

^{12.} The unit cost for RPP customers is updated due to the change in commodity costs paid to the IESO. It is assumed that the unit cost of power for non-RPP customers remains the same as what was used in the initial RPP settlement. The unit cost of power for RPP customers is a derived residual amount. The difference between the Commodity cost paid to the IESO and the Commodity cost relating to RPP customers pertains to the unaccounted for energy.

Initial RPP Settlement and 1st True-UP

Initial RPP Settlement Calculation on Business Day 4 of January 2026

Table 19: Estimated RPP Revenue and GA 2nd Estimate

		Estimated RPP						\$ E	\$ Estimated RPP		\$ Estimated RPP		\$ Estimated RPP			\$ E	stimated RPP
RPP Revenue Prices	RPP Rate	Energy Price	GA 2nd Estimate	Total Commodity		Difference	kWh Volumes		Revenue		Energy	\$ E	stimated GA		Settlement		
Tier 1	\$ 0.1030	\$ 0.0326	\$ 0.0787	\$ 0.1113	-\$	0.0083	5,000,000	\$	515,000	\$	162,863	\$	393,500	\$	(41,363)		
Tier 2	\$ 0.1250	\$ 0.0326	\$ 0.0787	\$ 0.1113	\$	0.0137	7,000,000	\$	875,000	\$	228,008	\$	550,900	\$	96,092		
Standard TOU Off-peak	\$ 0.0870	\$ 0.0326	\$ 0.0787	\$ 0.1113	-\$	0.0243	95,000,000	\$	8,265,000	\$	3,094,397	\$	7,476,500	\$	(2,305,897)		
Standard TOU Mid-peak	\$ 0.1220	\$ 0.0326	\$ 0.0787	\$ 0.1113	\$	0.0107	47,000,000	\$	5,734,000	\$	1,530,912	\$	3,698,900	\$	504,188		
Standard TOU On-peak	\$ 0.1820	\$ 0.0326	\$ 0.0787	\$ 0.1113	\$	0.0707	59,000,000	\$	10,738,000	\$	1,921,783	\$	4,643,300	\$	4,172,917		
ULO Weekend Off-peak	\$ 0.0870	\$ 0.0326	\$ 0.0787	\$ 0.1113	-\$	0.0243	5,000,000	\$	435,000	\$	162,863	\$	393,500	\$	(121,363)		
ULO Mid-peak	\$ 0.1220	\$ 0.0326	\$ 0.0787	\$ 0.1113	\$	0.0107	2,000,000	\$	244,000	\$	65,145	\$	157,400	\$	21,455		
ULO On-peak	\$ 0.2860	\$ 0.0326	\$ 0.0787	\$ 0.1113	\$	0.1747	1,000,000	\$	286,000	\$	32,573	\$	78,700	\$	174,727		
ULO Ultra-Low Overnight	\$ 0.0280	\$ 0.0326	\$ 0.0787	\$ 0.1113	-\$	0.0833	4,000,000	\$	112,000	\$	130,290	\$	314,800	\$	(333,090)		
	\$ 0.1209			•			225,000,000	\$	27,204,000	\$	7,328,835	\$	17,707,500	\$	2,167,665		

RPP Settlement Calculation on Business Day 4 of February 2026 based on Actual GA Price

Table 20: Revised RPP Settlement based on Estimated RPP Revenue and Actual GA Price

		Estimated RPP			_					\$ E	\$ Estimated RPP		\$ Estimated RPP			\$ E	stimated RPP
RPP Revenue Prices	RPP Rate	Energy Price		GA Actual ¹³	Total C	ommodity		Difference	kWh Volumes		Revenue		Energy		\$ Actual GA		Settlement
Tier 1	\$ 0.1030	\$ 0.033	1 \$	0.0884	\$	0.1215	-\$	0.0185	5,002,500	\$	515,257	\$	165,694	\$	442,018	\$	(92,454)
Tier 2	\$ 0.1250	\$ 0.033	1 \$	0.0884	\$	0.1215	\$	0.0035	7,003,500	\$	875,438	\$	231,972	\$	618,825	\$	24,641
Standard TOU Off-peak	\$ 0.0870	\$ 0.033	1 \$	0.0884	\$	0.1215	-\$	0.0345	95,047,500	\$	8,269,133	\$	3,148,185	\$	8,398,337	\$	(3,277,390)
Standard TOU Mid-peak	\$ 0.1220	\$ 0.033	1 \$	0.0884	\$	0.1215	\$	0.0005	47,023,500	\$	5,736,867	\$	1,557,523	\$	4,154,967	\$	24,377
Standard TOU On-peak	\$ 0.1820	\$ 0.033	1 \$	0.0884	\$	0.1215	\$	0.0605	59,029,500	\$	10,743,369	\$	1,955,189	\$	5,215,809	\$	3,572,371
ULO Weekend Off-peak	\$ 0.0870	\$ 0.033	1 \$	0.0884	\$	0.1215	-\$	0.0345	5,002,500	\$	435,218	\$	165,694	\$	442,018	\$	(172,494)
ULO Mid-peak	\$ 0.1220	\$ 0.033	1 \$	0.0884	\$	0.1215	\$	0.0005	2,001,000	\$	244,122	\$	66,278	\$	176,807	\$	1,037
ULO On-peak	\$ 0.2860	\$ 0.033	1 \$	0.0884	\$	0.1215	\$	0.1645	1,000,500	\$	286,143	\$	33,139	\$	88,404	\$	164,601
ULO Ultra-Low Overnight	\$ 0.0280	\$ 0.033	1 \$	0.0884	\$	0.1215	-\$	0.0935	4,002,000	\$	112,056	\$	132,555	\$	353,614	\$	(374,113)
	\$ 0.1209	•						•	225,112,500	\$	27,217,602	\$	7,456,229	\$	19,890,799	\$	(129,425)

1st RPP Settlement True-up based on Actual GA Price

Table 21: True-up of 2nd Estimate GA to Actual GA Price

		R	PP Energy Price	GA Price					\$	True-Up RPP	,	True-up RPP			\$ F	RPP Settlement
True-Up elements	RPP Rate		Difference	Difference	Tot	al Commodity	Difference	kWh Volumes		Revenue		Energy		\$ True-up GA		True-UP
Tier 1	\$ -	\$	(0.0005)	\$ (0.0097)	\$	(0.0102)	\$ 0.0102	(2,500)	\$	258	\$	2,831	\$	48,518	\$	(51,091)
Tier 2	\$ -	\$	(0.0005)	\$ (0.0097)	\$	(0.0102)	\$ 0.0102	(3,500)	\$	438	\$	3,963	\$	67,925	\$	(71,451)
Standard TOU Off-peak	\$ -	\$	(0.0005)	\$ (0.0097)	\$	(0.0102)	\$ 0.0102	(47,500)	\$	4,133	\$	53,788	\$	921,837	\$	(971,493)
Standard TOU Mid-peak	\$ -	\$	(0.0005)	\$ (0.0097)	\$	(0.0102)	\$ 0.0102	(23,500)	\$	2,867	\$	26,611	\$	456,067	\$	(479,811)
Standard TOU On-peak	\$ -	\$	(0.0005)	\$ (0.0097)	\$	(0.0102)	\$ 0.0102	(29,500)	\$	5,369	\$	33,405	\$	572,509	\$	(600,546)
ULO Weekend Off-peak	\$ -	\$	(0.0005)	\$ (0.0097)	\$	(0.0102)	\$ 0.0102	(2,500)	\$	218	\$	2,831	\$	48,518	\$	(51,131)
ULO Mid-peak	\$ -	\$	(0.0005)	\$ (0.0097)	\$	(0.0102)	\$ 0.0102	(1,000)	\$	122	\$	1,132	\$	19,407	\$	(20,417)
ULO On-peak	\$ -	\$	(0.0005)	\$ (0.0097)	\$	(0.0102)	\$ 0.0102	(500)	\$	143	\$	566	\$	9,704	\$	(10,127)
ULO Ultra-Low Overnight	\$ -	\$	(0.0005)	\$ (0.0097)	\$	(0.0102)	\$ 0.0102	(2,000)	\$	56	\$	2,265	\$	38,814	\$	(41,023)
								(112,500)	Ś	13,602	Ś	127,394	Ś	2,183,299	Ś	(2,297,090)

 $^{^{13}}$ - Settlement Based on Actual unit GA billed by the IESO (not the Actual GA posted Rate)

Journal Entry #8 (see "Amount billed" column per Tables 16A and 17A later in this Accounting Guidance)

Record billings in January 2026 for December consumption and accrue unbilled commodity revenues as of January 31, 2026 for December consumption.

January 31, 2026			
JE#8 - Revenue Billed in January for December consumption			
Description	DR		CR
Dr. Accounts Receivable	\$ 34,580,033		
Cr. Billings Energy Sales Accounts 4006-4055 RPP		\$	13,602,000
Cr. Billings Energy Sales Accounts 4006-4055 non-RPP		\$	4,436,783
Cr. Billings Energy Sales Accounts 4006-4055 Class A non-RPP GA		\$	1,980,000
Cr. Billings Energy Sales Accounts 4006-4055 Class & non-RPP GA		Ş	14,561,250
	\$ 34,580,033	Ş	34,580,033

To record the billings in January 2026 relating to December 2025 consumption. For illustrative purposes the portion of billings in January 2026 that relate to December 2025 is being shown. In this example it is assumed that half of the December 2025 consumption is billed in January 2026 and the balance is billed in February 2026. In actual practice billings during the month of January 2026 may include billings for November 2025, December 2025 and January 2026 calendar month consumption.

Journal Entry #9 (see "Amount Unbilled" column per Tables 16A and 17A later in this Accounting Guidance)

January 31, 2026		
JE #9 - Unbilled Revenue accrued for December consumption		
Description	DR	CR
Dr.: Accounts Receivable:	\$ 32,600,033	
Cr. Billings Energy Sales: Accounts 4006-4055 RPP - unbilled		\$ 13,602,000
Cr. Billings Energy Sales: Accounts 4006-4055 non-RPP - unbilled		\$ 4,436,783
Cr. Billings Energy Sales Accounts 4006-4055 Class B non-RPP GA - unbilled		\$ 14,561,250
	\$ 32,600,033	\$ 32,600,033

To record the unbilled revenue at the end of January 2026 relating to the portion of December 2025 consumption that still has not been billed by the end of January 2026. This entry will be reversed in February (see JE #11). For illustrative purposes it is assumed that a portion of December 2025 consumption has still not been billed by the end of January 2026. In this example it is also assumed that the actual consumption related to this unbilled revenue entry is billed in February 2026. Note; the unbilled revenue relating to the January 2026 consumption has not been incorporated into this example. The focus of the Illustrative example relates to transactions for December 2025 consumption only.

Re-Issued: June 11, 2024April 28, 2025

January 2026 Billed and Unbilled Revenue from RPP & non-RPP Customers for December consumption:

Table 16A: RPP Commodity Revenue Billed/Unbilled for December consumption

	RPP Price/kWh	kWh Volumes	Total	Amo	ount billed	Am	ount Unbilled
Tier 1	\$ 0.1030	5,000,000	\$ 515,000	\$	257,500	\$	257,500
Tier 2	\$ 0.1250	7,000,000	\$ 875,000	\$	437,500	\$	437,500
Standard TOU Off-peak	\$ 0.0870	95,000,000	\$ 8,265,000	\$	4,132,500	\$	4,132,500
Standard TOU Mid-peak	\$ 0.1220	47,000,000	\$ 5,734,000	\$	2,867,000	\$	2,867,000
Standard TOU On-peak	\$ 0.1820	59,000,000	\$ 10,738,000	\$	5,369,000	\$	5,369,000
ULO Weekend Off-peak	\$ 0.0870	5,000,000	\$ 435,000	\$	217,500	\$	217,500
ULO Mid-peak	\$ 0.1220	2,000,000	\$ 244,000	\$	122,000	\$	122,000
ULO On-peak	\$ 0.2860	1,000,000	\$ 286,000	\$	143,000	\$	143,000
ULO Ultra-Low Overnight	\$ 0.0280	4,000,000	\$ 112,000	\$	56,000	\$	56,000
Total Actual Revenue		225,000,000	\$ 27,204,000	\$	13,602,000	\$	13,602,000
					·		

	Cost/kWh	kWh Volumes	Amount	Amo	unt billed	Amo	ount Unbilled
Estimated non-RPP Energy Revenue	\$ 0.0286	310,000,000	\$ 8,873,566	\$	4,436,783	\$	4,436,783
Actual Class A non-RPP GA Revenue at PDF		_	\$ 1,980,000	\$	1,980,000		
Class B non-RPP GA Revenue at 1st estimate	\$ 0.1059	275,000,000	\$ 29,122,500	\$	14,561,250	\$	14,561,250
			\$ 39,976,066	\$	20,978,033	\$	18,998,033

Total Unbilled January 31, 2026 \$ 32,600,033

Re-Issued: June 11, 2024 April 28, 2025

Effective: May 1, 2025MRP go live date

Journal Entry #10

Record the monthly RSVA entry for Accounts 1588 and 1589 as per the regulatory requirements in APH Article 490. See T-Account entries tab in the Illustrative Commodity Model "c' and "d" in the notes column.

January 31, 2026		
JE #10 - January RSVA Entry		
Description	DR	CR
Dr. Account 1588 RSVA Power	\$ 157,408	
Dr. Account 1589 RSVA GA	\$ 2,668,476	
Cr. Account 4705 - Power Purchased		\$ 157,408
Cr. Account 4707 - GA Charges		\$ 2,668,476
	\$ 2,825,885	\$ 2,825,885
To record the monthly RSVA entry for January 2026.		

Journal Entry #11

Reverse unbilled entry made in January for December consumption.

Description	DR	CR
Dr. Billings Energy Sales Accounts 4006-4055 RPP	\$ 13,602,000	
r. Billings Energy Sales Accounts 4006-4055 non-RPP	\$ 4,436,783	
r. Billings Energy Sales Accounts 4006-4055 Class B non-RPP GA	\$ 14,561,250	
Cr. Accounts Receivable	Ş	32,600,033
	\$ 32,600,033	32,600,033

Journal Entry #12 (see Tables 28-29 later in this Accounting Guidance)

Record actual RPP and non-RPP commodity billings in February for December consumption.

February 28, 2026		
JE #12- Actual Revenue Entries		
Description	DR	CR
Dr. Accounts Receivable	\$ 33,074,962	
Cr. Billings Energy Sales Accounts 4006-4055 RPP		\$ 12,719,906
Cr. Billings Energy Sales Accounts 4006-4055 non-RPP		\$ 4,507,121
Cr. Billings Energy Sales Accounts 4006-4055 Class B non-RPP GA		\$ 15,847,935
	\$ 33,074,962	\$ 33,074,962

To record the billings in February 2026 relating to December 2025 consumption. For Illustrative purposes the portion of billings in February 2026 that relate to December 2025 is being shown. In this example it is assumed that half of the December 2025 consumption was billed in January 2026 and the balance was billed in February 2026. In actual practice billings during the month of February 2026 may include billings for December 2025. January 2026, and February 2026 calendar month consumption.

Journal Entry #13 (see Tables 31-33 later in this Accounting Guidance)

Calculate, record, and file with the IESO the 2nd RPP Settlement true-up based on actual power and GA price and actual RPP volumes at each RPP rate for the three RPP Standard TOU rates, for each of the two-tier rates, and for each of the four ULO rates.

Re-Issued: June 11, 2024April 28, 2025

February 28, 2026		
JE #13 - RPP Settlement 2nd True-up		
Description	DR	CR
Dr. Account 4705 - Power Purchased	\$ 10,326	
Cr. Account 2256 - IESO Accounts Payable		\$ 10,326
	\$ 10,326	\$ 10,326

To accrue 2nd true-up adjustment to CT 142 for actual December 2025 kWh consumption sold at each RPP price point. In this illustrative example it is assumed that the 2nd true-up happens on business day 4 of March 2026 and is included in CT 142 on the IESO invoice on business day 10 of March 2026. The illustrative example does not show the reversal of this entry on March 1, 2026, and then the recording of the same amount when the March 2026 IESO invoice is recorded.

Re-Issued: June 11, 2024April 28, 2025

Data for Settlements and 2nd True-up

Re-Issued: June 11, 2024 April 28, 2025

Data for 2nd True up of RPP Settlement based on Actual Revenue Volumes on March 6, 2026:

Table 22: Wholesale Volume data per IESO Power Bill

	GA RPP/non- RPP Ratios	GA Volumes	Energy Volumes
AQEW		527,250,000	527,250,000
Embedded Generation		8,000,000	8,000,000
Class A customer Volumes for GA (TLF included)		(35,000,000)	
Load transfers		-	-
Other		-	-
	- -	500,250,000	535,250,000
Actual RPP Quantity Proportion	42.71%	213,672,868	213,672,868
Actual non-RPP Quantity Proportion	57.29%	286,577,132	321,577,132
Wholesale kWh Volumes	100.00%	500,250,000	535,250,000
Table 23: Actual Volumes purchased for RPP Customers (TLF Included)			
	Actual %	kWh Volumes	
Tier 1	1.97%	4,218,644	
Tier 2	3.64%	7,781,054	
Standard TOU Off-peak	39.04%	83,419,594	
Standard TOU Mid-peak	23.69%	50,623,724	
Standard TOU On-peak	26.85%	57,373,554	
ULO Weekend Off-peak	1.92%	4,102,519	
ULO Mid-peak	0.96%	2,051,260	
ULO On-peak	0.48%	1,025,630	
ULO Ultra-Low Overnight	1.44%	3,076,889	_
	100.00%	213,672,868	=
Table 24: Actual Retail Volume Revenue Data (TLF included)			
	GA RPP/non-		
	RPP Ratios	GA Volumes	Energy Volumes
Billed/Unbilled Retail Volumes		501,250,000	536,250,000
Actual RPP Sales Quantities	42.71%	214,100,000	214,100,000
Actual non-RPP Sales Quantities	57.29%	287,150,000	322,150,000
Actual Retail Revenue kWh Volumes	100.00%	501,250,000	536,250,000
**			
Table 25: Actual RPP Revenue Volume and Price Data ¹⁴			
	Actual %	kWh Volumes	RPP Price/kWh
Tier 1	1.97%	4,227,077	\$ 0.1030
Tier 2	3.64%	7,796,608	\$ 0.1250
Standard TOU Off-peak	39.04%	83,586,350	\$ 0.0870
Standard TOU Mid-peak	23.69%	50,724,921	\$ 0.1220
Standard TOU On-peak	26.85%	57,488,244	\$ 0.1820
ULO Weekend Off-peak	1.92%	4,110,720	
ULO Mid-peak	0.96%	2,055,360	\$ 0.1220

ULO On-peak

ULO Ultra-Low Overnight

0.2860

0.0280

1,027,680 \$

3,083,040 \$

214,100,000

0.48%

1.44%

100.00%

Table 26: Commodity Price Data

	Wholesale Prices				
Commodity Price	ре	er kWh			
Actual Average Energy Price for RPP Customers	\$	0.0351			
Actual Average Energy Price for non-RPP customers	\$	0.0278			
GA 1st estimate	\$	0.1059			
GA 2nd estimate	\$	0.0787			
Class B - GA actual	\$	0.0871			
Class B - GA actual IESO billed	\$	0.0884			

Commodity Cost of Power per IESO Invoice:

Table 27: Commodity Cost of Power Billed by IESO

	Cost/kWh	kWh Volumes	Amount
Actual Payments to Embedded Generators - 4705	\$ 0.6500	8,000,000	\$ 5,200,000
Charge Type 1115 - 4705	\$ 0.0308	527,250,000	\$ 16,239,300
Charge Type 147 - non-RPP Class A - 4707			\$ 1,980,000
Charge Type 148 - RPP - 4705 ¹⁵	\$ 0.0884	213,672,868	\$ 18,880,000
Charge Type 148 - non-RPP - 4707 ¹⁵	\$ 0.0884	286,577,132	\$ 25,321,775
Charge Type 142 - RPP - 4705 - RPP Settlement - Final Settlement Amount16			\$ 2,167,665
Charge Type 1412 - FIT Program Settlement Amount - 4705	\$ (0.6207)	8,000,000	\$ (4,965,699)
Actual cost of power			\$ 64,823,041
	Average Uni	t Cost of Energy	\$ 0.0308

Notes for Table 27:

Re-Issued: June 11, 2024April 28, 2025 Effective: May 1, 2025MRP go live date

¹⁴ Volumes related to each RPP price for revenue based on actual consumption during calendar month.

¹⁵ Updated GA for RPP and non-RPP Class B customers based on actual proportions for RPP and non-RPP Class B customers.

¹⁶ This is the updated cumulative RPP Settlement amount. The true-up element of this amount will be incorporated into CT 142 in the RPP settlement with the IESO for fourth business day of February or March.

Table 28: RPP Commodity Revenue							
						Billed in	Billed in
	RPP	Price/kWh	kWh Volumes	Amount		January	February
Tier 1	\$	0.1030	4,227,077	\$ 435,389	Ş	257,500	\$ 177,889
Tier 2	\$	0.1250	7,796,608	\$ 974,576	ç	437,500	\$ 537,076
Standard TOU Off-peak	\$	0.0870	83,586,350	\$ 7,272,012	ç	4,132,500	\$ 3,139,512
Standard TOU Mid-peak	\$	0.1220	50,724,921	\$ 6,188,440	ç	2,867,000	\$ 3,321,440
Standard TOU On-peak	\$	0.1820	57,488,244	\$ 10,462,860	ç	5,369,000	\$ 5,093,860
ULO Weekend Off-peak	\$	0.0870	4,110,720	\$ 357,633	ç	217,500	\$ 140,133
ULO Mid-peak	\$	0.1220	2,055,360	\$ 250,754	Ş	122,000	\$ 128,754
ULO On-peak	\$	0.2860	1,027,680	\$ 293,916	ç	143,000	\$ 150,916
ULO Ultra-Low Overnight	\$	0.0280	3,083,040	\$ 86,325	Ş	56,000	\$ 30,325
Total Actual Revenue			214,100,000	\$ 26,321,906	_	13,602,000	\$ 12,719,906
Table 29: non-RPP Actual Revenue							
Table 29: non-RPP Actual Revenue						Billed in	Billed in
	Co	st/kWh	kWh Volumes	Amount		January	February
Actual non-RPP Energy Revenue	\$	0.0278	322,150,000	\$ 8,943,904	Ş	4,436,783	\$ 4,507,121
Actual Class A non-RPP GA Revenue at PDF				\$ 1,980,000	Ş	1,980,000	\$ -
Class B non-RPP GA Revenue at 1st estimate	\$	0.1059	287,150,000	\$ 30,409,185	Ş	14,561,250	\$ 15,847,935
				\$ 41,333,089	Ş	20,978,033	\$ 20,355,056

Table 30: Actual average unit cost of power sold for RPP & non-RPP for 2nd True-up

	Co	st/kWh	kWh Volumes	Amount
Actual RPP power sales volumes and revenues	\$	0.0351	214,100,000	\$ 7,523,503
Actual Non-RPP power sales volumes and revenues	\$	0.0278	322,150,000	\$ 8,943,904
	\$	0.0307	536,250,000	\$ 16,467,406

Table 30A: Actual average unit cost of power purchased for RPP & non-RPP for	or 2nd True-up			
		Cost/kWh	kWh Volumes	Amount
Estimated RPP power purchases volumes and costs	\$	0.0351	213,672,868	\$ 7,508,493
Estimated Non-RPP power purchases volumes and costs	\$	0.0279	321,577,132	\$ 8,965,108
	\$	0.0308	535,250,000	\$ 16,473,601

Re-Issued: June 11, 2024 April 28, 2025

RPP Settlement - 2nd True-UP

Updates for MRP

Re-Issued: June 11, 2024April 28, 2025

Effective: May 1, 2025MRP go live date

RPP Settlement Calculation based on Actual GA Price on Business Day 4 of February 2026

Table 31: Estimated RPP Revenue & Actual GA price

			Es	stimated RPP								\$ Estimated RPP	\$ E	stimated RPP		\$ Es	timated RPP
RPP Revenue Prices	F	RPP Price	1	Energy Price	GA Actual	Т	Total Commodity		Difference	k	Wh Volumes	Revenue		Energy	\$ Actual GA	S	ettlement
Tier 1	\$	0.1030	\$	0.0331	\$ 0.0884	\$	0.1215	-\$	0.0185		5,002,500	\$ 515,257	\$	165,694	\$ 442,018	\$	(92,454)
Tier 2	\$	0.1250	\$	0.0331	\$ 0.0884	\$	0.1215	\$	0.0035		7,003,500	\$ 875,438	\$	231,972	\$ 618,825	\$	24,641
Standard TOU Off-peak	\$	0.0870	\$	0.0331	\$ 0.0884	\$	0.1215	-\$	0.0345		95,047,500	\$ 8,269,133	\$	3,148,185	\$ 8,398,337	\$	(3,277,390)
Standard TOU Mid-peak	\$	0.1220	\$	0.0331	\$ 0.0884	\$	0.1215	\$	0.0005		47,023,500	\$ 5,736,867	\$	1,557,523	\$ 4,154,967	\$	24,377
Standard TOU On-peak	\$	0.1820	\$	0.0331	\$ 0.0884	\$	0.1215	\$	0.0605		59,029,500	\$ 10,743,369	\$	1,955,189	\$ 5,215,809	\$	3,572,371
ULO Weekend Off-peak	\$	0.0870	\$	0.0331	\$ 0.0884	\$	0.1215	-\$	0.0345		5,002,500	\$ 435,218	\$	165,694	\$ 442,018	\$	(172,494)
ULO Mid-peak	\$	0.1220	\$	0.0331	\$ 0.0884	\$	0.1215	\$	0.0005		2,001,000	\$ 244,122	\$	66,278	\$ 176,807	\$	1,037
ULO On-peak	\$	0.2860	\$	0.0331	\$ 0.0884	\$	0.1215	\$	0.1645		1,000,500	\$ 286,143	\$	33,139	\$ 88,404	\$	164,601
ULO Ultra-Low Overnight	\$	0.0280	\$	0.0331	\$ 0.0884	\$	0.1215	-\$	0.0935		4,002,000	\$ 112,056	\$	132,555	\$ 353,614	\$	(374,113)
	\$	0.1209	. –							\$	225,112,500	\$ 27,217,602	\$	7,456,229	\$ 19,890,799	\$	(129,425)

Final RPP Settlement Calculation on Business Day 4 of March 2026

Table 32 Final Revised RPP Settlement based on Actual RPP Revenue and Actual GA Price

		Actu	ual RPP Energy									4	Actual RPP		\$	Final RPP
RPP Revenue Prices	RPP Price		Price	GA Actual	T	otal Commodity		Difference	kWh Volumes	\$ 4	ctual RPP Revenue		Energy	\$ Actual GA	S	ettlement
Tier 1	\$ 0.1030	\$	0.0351	\$ 0.0884	\$	0.1235	-\$	0.0205	4,218,644	\$	434,520	\$	148,244	\$ 372,757	\$	(86,480)
Tier 2	\$ 0.1250	\$	0.0351	\$ 0.0884	\$	0.1235	\$	0.0015	7,781,054	\$	972,632	\$	273,427	\$ 687,529	\$	11,675
Standard TOU Off-peak	\$ 0.0870	\$	0.0351	\$ 0.0884	\$	0.1235	-\$	0.0365	83,419,594	\$	7,257,505	\$	2,931,376	\$ 7,370,903	\$	(3,044,774)
Standard TOU Mid-peak	\$ 0.1220	\$	0.0351	\$ 0.0884	\$	0.1235	-\$	0.0015	50,623,724	\$	6,176,094	\$	1,778,924	\$ 4,473,080	\$	(75,910)
Standard TOU On-peak	\$ 0.1820	\$	0.0351	\$ 0.0884	\$	0.1235	\$	0.0585	57,373,554	\$	10,441,987	\$	2,016,114	\$ 5,069,491	\$	3,356,381
ULO Weekend Off-peak	\$ 0.0870	\$	0.0351	\$ 0.0884	\$	0.1235	-\$	0.0365	4,102,519	\$	356,919	\$	144,163	\$ 362,496	\$	(149,740)
ULO Mid-peak	\$ 0.1220	\$	0.0351	\$ 0.0884	\$	0.1235	-\$	0.0015	2,051,260	\$	250,254	\$	72,082	\$ 181,248	\$	(3,076)
ULO On-peak	\$ 0.2860	\$	0.0351	\$ 0.0884	\$	0.1235	\$	0.1625	1,025,630	\$	293,330	\$	36,041	\$ 90,624	\$	166,665
ULO Ultra-Low Overnight	\$ 0.0280	\$	0.0351	\$ 0.0884	\$	0.1235	-\$	0.0955	3,076,889	\$	86,153	\$	108,122	\$ 271,872	\$	(293,841)
	\$ 0.1229								213,672,868	\$	26,269,394	\$	7,508,493	\$ 18,880,000	\$	(119,099)

2nd RPP Settlement True-up

Table 33: True-up of RPP Volumes and Revenue and GA price to actual

		RF	PP Energy Price	GA Price					\$ True-Up RPP	\$Ti	rue-up RPP		Sett	\$ RPP tlement True
True-Up elements	RPP Price		Difference	Difference	•	Total Commodity	Difference	kWh Volumes	Revenue		Energy	\$ True-up GA	ı	up
Tier 1	\$ -	\$	(0.0020)	\$		\$ 0.0020	\$ 0.0020	783,856	\$ (80,737)	\$	(17,450)	\$ (69,261)	\$	5,974
Tier 2	\$ -	\$	(0.0020)	\$		\$ 0.0020	\$ 0.0020	(777,554)	\$ 97,194	\$	41,456	\$ 68,704	\$	(12,966)
Standard TOU Off-peak	\$ -	\$	(0.0020)	\$		\$ 0.0020	\$ 0.0020	11,627,906	\$ (1,011,628)	\$	(216,810)	\$ (1,027,434)	\$	232,616
Standard TOU Mid-peak	\$ -	\$	(0.0020)	\$		\$ 0.0020	\$ 0.0020	(3,600,224)	\$ 439,227	\$	221,401	\$ 318,114	\$	(100,287)
Standard TOU On-peak	\$ -	\$	(0.0020)	\$		\$ 0.0020	\$ 0.0020	1,655,946	\$ (301,382)	\$	60,926	\$ (146,318)	\$	(215,989)
ULO Weekend Off-peak	\$ -	\$	(0.0020)	\$	-	\$ (0.0020)	\$ 0.0020	899,981	\$ (78,298)	\$	(21,531)	\$ (79,522)	\$	22,754
ULO Mid-peak	\$ -	\$	(0.0020)	\$	-	\$ (0.0020)	\$ 0.0020	(50,260)	\$ 6,132	\$	5,804	\$ 4,441	\$	(4,113)
ULO On-peak	\$ -	\$	(0.0020)	\$	-	\$ (0.0020)	\$ 0.0020	(25,130)	\$ 7,187	\$	2,902	\$ 2,220	\$	2,065
ULO Ultra-Low Overnight	\$ -	\$	(0.0020)	\$	-	\$ (0.0020)	\$ 0.0020	925,111	\$ (25,903)	\$	(24,433)	\$ (81,742)	\$	80,272
								11,439,632	\$ (948,208)	\$	52,264	\$ (1,010,799)	Ś	10,326

To assist with annual reconciliations, two new tables have been added to the Tab "Variances in ac 1588" of the Model to quantify the energy variances for Non-RPP customers and for Embedded Generation.

Non-RPP Variance Day 4 March 2026 due to customer billings at preliminary pricing and purchases at IESO billed price

Table 42: Difference between preliminary DAM OZP & LFDC and ar	mount billed by IESO	for CT 1115 - Non-R	PP			
(For reco	onciliation purposes					
	Preliminary					
	Settlement OZP &				\$ Price	
	LFDC Average Price			kWh Volumes	•	
	Li De Average i rice	Li De Average i rice	Difference	KVIII VOIGINES		Positive = A/R
						•
Non-RPP	0.0278	0.0279	0.0001	321,577,132	\$ 37,108.77	Negative = A/P

Embedded Generation variance Day 4 March 2026 due to payments made at preliminary pricing and purchases at IESO billed price

Table 43: Difference between estimated DAM OZP & LFDC and amount billed by IESO for CT 1115 - Embedded Generation

	(For reconciliation)	ourposes)				
	Total Estimated Average Preliminary				\$ Price	
	Price	Invoiced Prices *	Difference	kWh Volumes	Difference	
						Positive = A/R
Embedded generation	0.0293	0.0298	0.0005	8,000,000	\$ 3,810.52	Negative = A/P

^{* -} Updated average price based on ratio of IESO invoice price divided by estimated price

Re-Issued: June 11, 2024April 28, 2025

	reliminary pricing and						
able 42: Difference between preliminary DAM OZP & LFDA and	amount billed by IESC	o for CT 1115 - Non-F	RPP				
(For n	econciliation purposes	s)					
	Preliminary Settlement OZP & LFDA Average Price	IESO Billed OZP &		kWh Volumes	Di	\$ Price ifference	
							Positive = A/R
Ion-RPP	0.0278	0.0279	0.0001	321,577,132	\$ 3	7,108.77	Negative = A/P
			0.0001	321,377,132	ر ج	1,100.//	Negative - A/I
mbedded Generation variance Day 4 March 2026 due to paymer	its made at preliminar			, ,	ў 3	7,108.77	Negative - A/I
mbedded Generation variance Day 4 March 2026 due to paymer able 43: Difference between estimated DAM OZP & LFDA and	amount billed by IESO	y pricing and purcha for CT 1115 - Embed	ses at IESO billed price	, ,	, 3	7,108.77	Negative - Ay i
		y pricing and purcha for CT 1115 - Embed	ses at IESO billed price	, ,		\$ Price ifference	Negative - Ayr
	(For reconciliation Total Estimated Average Preliminary	y pricing and purcha for CT 1115 - Embed purposes) Updated Average Price Based on IESO	ses at IESO billed price			\$ Price ifference	Positive = A/R
	(For reconciliation Total Estimated Average Preliminary	y pricing and purcha for CT 1115 - Embed purposes) Updated Average Price Based on IESO Invoiced Prices *	ses at IESO billed price		Di	\$ Price ifference	
able 43: Difference between estimated DAM OZP & LFDA and	Total Estimated Average Preliminary Price	y pricing and purcha for CT 1115 - Embed purposes) Updated Average Price Based on IESO Invoiced Prices *	ses at IESO billed price	kWh Volumes	Di	\$ Price ifference	Positive = A/R

Re-Issued: June 11, 2024April 28, 2025

Journal Entry #14 (see Table 34 later in this Accounting Guidance)

Calculate true-up adjustment of CT 148 based on the actual proportionate share of kWh volumes sold for RPP and Non-RPP. For the true-up calculation recorded in JE #13, the actual consumption proportions were used to calculate the amounts attributable to RPP and Non-RPP respectively, and an adjusting entry is made to true-up to actual proportions. Note that RPP settlements are based on wholesale quantities purchased, and CT 142 is a component of wholesale purchases.

February 28, 2026		
JE #14 - RPP/non-RPP ratio True-Up		
Description	DR	CR
Dr. Account 4707 - Charges GA	\$ 1,010,799	
Cr. Account 4705 - Power Purchased RPP GA		\$ 1,010,799
	\$ 1,010,799	\$ 1,010,799
To adjust allocation of CT 140 nor IECO hill relating to actual DDD an	 nartiana Inthi	 strativa

To adjust allocation of CT 148 per IESO bill relating to actual RPP and non-RPP kWh proportions. In this Illustrative example it is assumed that the actual data is available by the end of February 2026.

RPP vs non-RPP Cost of Power Journal Entry True-up of CT 148

Table 34: RPP GA Allocation Adjustment

		Oı	riginally recorded	l					
			Proportion of			Proportion of		Α	djustment
	Cost/kWh	kWh Volumes	total	\$	kWh Volumes	total	\$		required
Recorded in Account 4705	\$ 0.0884	225,112,500	45.00%	\$ 19,890,799	213,672,868	42.71% \$	18,880,000	\$	(1,010,799)
Recorded in Account 4707	\$ 0.0884	275,137,500	55.00%	\$ 24,310,976	286,577,132	57.29% \$	25,321,775	\$	1,010,799
		500,250,000	100.00%	\$ 44,201,775	500,250,000	100.00% \$	44,201,775	\$	0

^{17 -} February 2026 journal entry is required to adjust amounts apportioned between Class B RPP & non-RPP since actual proportions are known.

Not only does the RPP settlement have to be trued up for the allocation of RPP and non-RPP³⁵, but distributors must also ensure that the updated allocation is properly reflected in their GL as the originally recorded amounts need to be adjusted for the actual proportion of costs to be allocated between RPP and non-RPP customers.

Journal Entry #15

Record monthly RSVA entry for February as per APH Article 490. See T-Accounts tab in the Illustrative Commodity Model, entries "e" and "f" in the notes column.

_

³⁵ See Table 33 "\$ True-up GA", total is also \$1,010,799.

February 28, 2026		
JE #15 - February RSVA Entry		
Description	DR	CR
Dr. Account 4705 - Power Purchased	\$ 188,717	
Dr. Billings Energy Sales Accounts 4006-4055 Non-RPP GA	\$ 275,886	
Cr. Account 1588 RSVA Power		\$ 188,717
Cr. Account 1589 - RSVA GA		\$ 275,886
	\$ 464,603	\$ 464,603
To record the monthly RSVA entry for February 2026.		

Re-Issued: June 11, 2024 April 28, 2025

SECTION II: Rate Application Related Adjustments

Background

Section II illustrates how the variance account balances for Accounts 1588 and 1589 are to be reflected for disposition proposal in rate applications.

The OEB has determined that all true-ups must be reflected in the account balances proposed for disposition. Amounts calculated and recorded in Section I are used to illustrate the regulatory filing requirements.

Table 35 summarizes the various components that must be reflected on the DVA Continuity Schedule in Accounts 1588 and 1589 based on the example contained in the Illustrative Commodity Model:

	Per December 31, 2025 G/L	·	De G/L	Not Posted to cember 31, 2025 , DVA Continuity ustment needed	Decemb G/L, DVA	•	De G/L	· •	Dec G/L,	•		sing Principal Balance
ccount	Pre IESO Bill balance	COP Accrual vs Actual GA - Per IESO Bill	RPP	Settlement- 1st true-up		ttlement - true-up	Un	billed vs Actual Difference	RF	PP vs non-RPP Allocation		Balance for Disposition
1588 1589	•	\$ 2,454,499 \$ 2,668,476	1 '	(2,297,090)	\$ \$	10,326	\$ \$	811,756 (1,286,685)		(1,010,799) 1,010,799	\$ \$	(31,308)

Table 35: DVA Continuity Schedule adjustments at December 31, 2025

DVA Continuity Principal Adjustments for Account 1588:

The Illustrative Commodity Model contains a "Rate Application Related" tab including Table 35 which shows the elements that are required to be reflected in the amounts for disposition.

The OEB requires that distributors reflect in the balances of Accounts 1588 - RSVAPower and 1589 - RSVAGA proposed for disposition all true-up amounts and unbilled revenue differences for the period being requested for disposition. True-up amounts recorded in a subsequent fiscal period are to be added to the period to which they relate, and differences between unbilled revenue amounts and the actuals to which they relate are to be adjusted in the DVA continuity adjustments in the rate application.

Distributors must first determine the elements of the commodity variance accounts that have not been reflected in their GL on an actual basis. For these elements, the "Principal Adjustments" column of the DVA Continuity Schedule should be used to show the adjustments to actuals.

Re-Issued: June 11, 2024April 28, 2025

Table 35 "DVA Continuity Schedule adjustments at December 31, 2025" provides a summary of amounts from the Illustrative Commodity Model that are required to be reflected in the balances requested for disposition as of December 31, 2025. In the example, the first amount of \$2,454,499 for COP Accrual vs Actual GA should not be an adjustment to the DVA Continuity Schedule Account 1588 as utilities generally keep their books open long enough to record the actual GA costs from their IESO bills in their GL.

The following are DVA Continuity Schedule Adjustments that are required:

1st True-up Adjustment - IESO CT 142

Journal Entry #7 relates to the 1st true-up credit of \$2,297,090 to Account 4705 Power Purchased, ultimately crediting Account 1588. This true-up relates to the energy price (comprised of actual amounts billed by IESO for DAM OZP and LFDCLFDA) and GA Price which are trued-up to actual. See Table 21 of the example in the Illustrative Commodity Model. If a distributor keeps its books open long enough to record the 1st true-up of CT 142 in the current year, then this DVA Continuity Schedule adjustment is not required.

If an amount is recorded on the DVA Continuity Schedule under "Principal Adjustments" in the current year, this "Principal Adjustment" must be reversed on the DVA Continuity Schedule in the following year when the true-up of CT 142 is actually in the distributor's GL.

2nd True-up Adjustment – IESO CT 142

Journal Entry #13 relates to the 2nd true-up debit of \$10,326 relating to truing-up the estimated non-RPP and RPP volumes to actual volumes. See Table 33 of the Illustrative Commodity Model. If a distributor keeps its books open long enough to record the 2nd true-up of CT 142 in the current year, then this DVA Continuity Schedule adjustment is not required.

If an amount is recorded on the DVA Continuity Schedule under "Principal Adjustments" in the current year, this "Principal Adjustment" must be reversed on the DVA Continuity Schedule in the following year when the true-up CT 142 is actually in the distributor's GL.

Unbilled to Billed Adjustments

Differences between unbilled revenue accruals for prior months compared to the actual billings cause timing differences in the commodity variance accounts and need to be reflected in the DVA Continuity Schedule.

Re-Issued: June 11, 2024April 28, 2025

In the Illustrative Commodity Model example, the monthly billed/unbilled entry was made to record the revenue accrual journal entry for the month based on estimates. As this example is presented for illustrative purposes, a simplified approach was used whereby the net of billed sales less prior month's unbilled revenue, plus current month's unbilled revenues were combined in the example. The net of the three entries was used as the estimated revenues for the consumption month of December.

If a distributor's GL for the year ended December does not reflect the post year end actual billings for the calendar year, then an adjustment is required in the "Principal Adjustments" column in the DVA Continuity Schedule of the relevant rate model. For illustrative purposes, the difference between the unbilled accrual Journal Entry #2, actuals billings Journal Entry #8 in January, and Journal Entry #12 in February are shown in Table 35 above, under the "Unbilled to Actual" column. In the illustrative example, distributors would be required to include the adjustments shown in this column of a credit of \$604,929 under 'Principal Adjustments" for Account 1588 in the 2025 DVA Continuity Schedule.

Unbilled to Billed Adjustments:

			Ene	ergy S	ales I	Recorded in 40	06-4055		
	Est	imated			Act	:ual		Ad	justment
JE #2	\$	67,050,066							
JE #8					\$	34,580,033			
JE #12					\$	33,074,962			
	\$	67,050,066	\$	-	\$	67,654,995		\$	(604,929)

The amounts shown under the "Principal Adjustments" column on the DVA Continuity Schedule for the current year must be reversed in the following year.

CT 148 GA Allocation Adjustment³⁶

The Adjustment Journal entry presented in the illustration relates to the differences between estimated and actual volumes for RPP customers that were recorded in the distributor's GL based on actual CT 148 and actual per kWh price. A journal entry is required to reflect the actual proportions for RPP and non-RPP customer kWh volumes. In this example Journal Entry #14 records the

Ontario Energy Board Accounting Procedures Handbook Update 43 Re-Issued: June 11, 2024April 28, 2025 Effective: May 1, 2025MRP go live date

³⁶ This is a cost true-up related to the apportionment of the GA amount (billed by the IESO) between Class B RPP and non-RPP customer volumes. The following discussion relates to the Journal Entry required in the distributors General Ledger.

entry to transfer the RPP GA costs of \$1,010,799 from Account 1588 - RSVA_{Power} to Account 1589 - RSVA_{GA}.

The OEB requires that the DVA Continuity Schedule show the amounts under "Principal Adjustments" for the year to which the consumption relates. A reversal is required to be made in the following year. If a distributor keeps its books open long enough to record this allocation adjustment in the current year, then this DVA Continuity Schedule adjustment is not required.

If a DVA Continuity Schedule "Principal Adjustment" is recorded in the current year, this "Principal Adjustment" must be reversed on the DVA Continuity Schedule in the following year for when such difference was reflected in the distributor's GL.

DVA Continuity Principal Adjustments for Account 1589:

The first amount of \$2,668,476 for COP Accrual vs Actual GA should not be an adjustment to the DVA Continuity Schedule Account 1589 as utilities generally keep their books open long enough to record the Actual GA costs from their IESO bills to their GLs.

The following are DVA Continuity Schedule Adjustments that are required:

Unbilled to Billed Adjustments

For illustrative purposes, the difference between the unbilled accrual Journal Entry #2, actuals billings Journal Entry #8 in January, and Journal Entry #12 in February are shown in Table 35 above, under the "Unbilled to Actual" column. In the Illustrative Commodity Model example, distributors would be required to include the adjustments shown in this column of credit of \$1,286,685 under 'Principal Adjustments" for Account 1589 in the 2025 DVA Continuity Schedule.

Unbilled to Billed Adjustments:

Energy sales recorded in 4006-4055 Sub-account GA

	Estimated (JE #2)	Actual (JE #s 8 & 12)	Adjustment
JE #2	(29,122,500)		
JE #8		(14,561,250)	
JE #12		(15,847,935)	
	(29,122,500)	(30,409,185)	(1,286,685)

Re-Issued: June 11, 2024April 28, 2025

The amounts shown under "Principal Adjustments" on the DVA Continuity Schedule for the current year must be reversed in the following year.

CT 148 GA Allocation Adjustment ³⁷

Detailed description of this item has been provided under the heading "CT 148 GA Allocation Adjustment" above.

A debit adjustment of \$1,010,799 to Account 1589 in the DVA Continuity Schedule for 2025 is needed in the "Principal Adjustments" column.

If a DVA Continuity Schedule "Principal Adjustment" is recorded in the current year, this "Principal Adjustment" must be reversed on the DVA Continuity Schedule in the following year for when such difference was reflected in the distributors GL.

GA Analysis Workform Reconciling Items

When preparing the GA Analysis Workform, distributors are to include reconciling adjustments relating to RPP Settlement True ups and Unbilled Revenue related differences.

Table 36 "GA Analysis Workform Items December 31, 2025" provides the reconciling items from the Illustrative Commodity Model example, to be reflected on the GA Analysis Workform.

	Per Dec 31, 2025 G/L	If Books Open and IESO Bill Posted to Dec 31, 2025 G/L, no reconciling Item	N/A	N/A	Reconciling Item	Reconciling Item	Closing Principal Balance
	-		-	-			
	Pre IESO Bill	COP Accrual vs Actual	RPP Settlement- 1st	RPP Settlement -	Unbilled vs Actual	RPP vs non-RPP	Balance for
Account	balance	GA - Per IESO Bill	true-up	2nd true-up	Difference	Allocation	Disposition
1589	\$ (7.480.000)	\$ 2.668.476	\$ -	\$ -	\$ (1.286.685)	\$ 1.010.799	\$ (5.087.410)

Table 36: GA Analayis Workform Reconciling Items December 31, 2025

The "Principal Adjustments" on the DVA Continuity Schedule for account 1589 are required in the GA Analysis WorkForm under "Reconciling Items".

Ontario Energy Board Accounting Procedures Handbook Update

³⁷ This is a cost true-up related to the apportionment of the GA amount (billed by the IESO) between Class B RPP and non-RPP customer volumes. The following discussion relates to the Journal Entry required in the distributor's General Ledger.

Unbilled to Billed Adjustments

Reconciling item 2b "Add current year-end unbilled to actual revenue differences" for a credit of \$1,286,685 to be recorded in the GA Analysis Workform for the current year and then reversed in the following year.

CT 148 GA Allocation Adjustment

Reconciling item 1b "True-up of GA Charges based on Actual Non-RPP volumes – Current year" for a debit of \$1,010,799 to be recorded in the GA Analysis WorkForm for the current year and then reversed in the following year.

Other Commodity Variance Account Differences:

1. <u>Unaccounted for energy</u>

Differences due to unaccounted for energy relating to the difference between actual system losses and the Total Loss Factor (TLF) billed to customers will also have an impact on both of the commodity variance accounts. The result of unaccounted for energy is that it will cause volume variances in both Account 1588 - RSVA_{Power}, and Account 1589 - RSVA_{GA}.

2. Accounting for Differences in RPP settlements due to GA Billed by the IESO

Currently, the IESO typically invoices distributors for GA based on a utility's calendar month Wholesale Class B volumes (AQEW kWh plus Embedded Generation kWh quantities, net of injections into the transmission grid, minus Class A kWh quantities) multiplied by the actual GA price for the respective calendar month. There are times that the IESO bills distributors GA adjustments that are not reflected in the posted price. Distributors are expected to allocate such costs between Account 1588 - RSVAPower, and Account 1589 - RSVAGA reasonably and to reflect the RPP portion in the current month RPP settlement with the IESO.

As a result of discussions with the IESO prior to the issuance of the Accounting Guidance on February 21, 2019, starting in 2019, the IESO will roll in all GA adjustments into the posted prices and such differences should be minimized. However, where a distributor has differences, they should enquire with the IESO.

Re-Issued: June 11, 2024April 28, 2025

SECTION III: Accounting Guidance related to Embedded Generation Settlement

Background:

Distributors pay specific types of embedded generator (EG) customers at the price set out in the generator's contract with the IESO. Currently, there are three different types of programs where the IESO has contracts with the EGs. These are:

- Feed-In Tariff Program (FIT)
- Renewable Energy Standard Offer Program (RESOP)
- Hydroelectric Contract Initiative Program (HCI)

Feed-In Tariff (FIT)

Under this program, a distributor pays a supplier for the electricity it receives at the price set out in the generator's FIT or microFIT contract with the IESO. Distributors calculate the difference between the contracted payments to FIT and microFIT program participants and the wholesale market price for the same amount of electricity, and settle this difference with the IESO. This settlement amount appears as CT 1412 on the IESO invoice.

Figure 1 below is an excerpt from the IESO claim form distributors must complete to settle the difference between the contract payments made to the EGs regarding FIT and microFIT and the wholesale market cost of energy.

Figure 1: Claims for the FIT per IESO Guide to Online Data Submission parts 5.10 & 5.11

	Payments fr	rom IESO	Payments to	o IESO	No of Installations
	kWh	\$	kWh	\$	#
Off Peak					
On Peak					То Тор

The amounts paid to EGs at the contract price should be recorded in Account 4705, Power Purchased. The settlement amount on the IESO invoice under CT 1412 is also to be recorded in Account 4705, Power Purchased. After recording both of the entries, the distributor's Account 4705 would show power purchased at the estimated DAM OZP plus LFDCLFDA for quantities received under FIT or microFIT contracts.

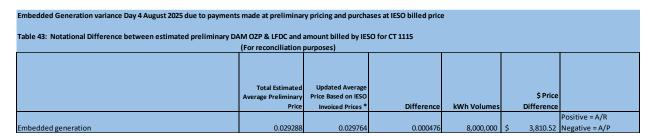
Re-Issued: June 11, 2024April 28, 2025

Ultimately, after settlement with the IESO, the net result of the amount paid by the distributor for the kWh volume of electricity it receives from an EG under FIT and microFIT programs should be based on the estimated prices for electricity (DAM OZP plus LFDCLFDA). To the extent that there is a difference between the estimated prices for DAM OZP plus LFDCLFDA and the amount billed under CT 1115 by the IESO, this difference will sit in Account 1588. A new table (Table 43) in the Commodity Model quantifies this difference to assist with the reconciliation to 1% of power purchased for the account balance.

For the purposes of the Table 43 in the Model, Distributors will have to estimate the cost per kWh ultimately paid to the IESO for embedded generation. Three options are available to quantify this unit price as follows:

- a) Use a proration of the price change between estimated DAM OZP plus
 LFDCLFDA and the preliminary DAM OZP plus LFDCLFDA and apply it to the estimated price per kWh payable to the IESO
- b) Calculate the cost per kWh based upon prices in the IESO Final Settlement Statement
- c) Use the Distributor's own estimation method provided that it is a better method than a) or b).

For illustrative purposes, the Commodity model has used option a) above.



EG Settlement with the IESO Illustrative Example

The example below depicts a scenario where the distributor has three microFIT EG customers and illustrates the journal entries recorded for June 2025 for the embedded generation settlement with the IESO. The distributor needs the following information to perform the settlement:

i. The volume of electricity generated by each microFIT EG customer for each hour of each day of the month. The OEB deems this best practice. However, if a distributor does not have meters that record hourly generation data for a given EG, the load profile should be extrapolated from a FIT customer installed with

Re-Issued: June 11, 2024April 28, 2025

interval meters for the same month where the hourly generation data is available. A distributor is expected to make reasonable efforts to obtain the most precise hourly generation data available for an EG customer to ensure the accuracy of the settlement amount³⁸.

- ii. Weighted average estimated DAM OZP and LFDCLFDA
- iii. The contract price for each microFIT customer

Example:

Assumptions and Derivation of the EG Monthly Settlement

a) A distributor has three EG customers who have signed microFIT program contracts with the IESO to supply generated electricity to the grid. The signed contracts have the following agreed-upon prices to be paid by the distributor to each microFIT customer:

Type of EG Customers	Contract Price
microFIT EG customer 1	\$0.80/kWh
microFIT EG customer 2	\$0.50/kWh
microFIT EG customer 3	\$0.30/kWh

b) Data for 24 hours of the first day of June 2025 is being used for microFIT EG customer 1; 24 hour data for each day of the month is required for settlement purposes, per Table 1 below:

Table 1: Derivation of One Day Settlement Calculation

Ontario Energy Board Accounting Procedures Handbook Update

³⁸ Distributors should refer to S. 5.3.2 of the Distribution System Code to review their obligations.

				DAM OZP	Generated kWh	Generated kWh at DAM OZP plus LFDC	price	Generated kWh at contract	Difference between contract price and DAM OZP plus LFDC
		DAM OZP	LFDC	plus LFDC	(Assumption)		(Assumption)	price (\$)	(\$)
Date	Hour	A	В	C = A + B	D	E=CXD	F	G = DXF	H=E-G
01-Jun-25	1	0.00707	0.00007	0.00714		0.00	0.80	0.00	0.00
01-Jun-25	2	0.00895	0.00009	0.00904		0.00	0.80	0.00	0.00
01-Jun-25		0.01321	0.00013	0.01334		0.00	0.80	0.00	0.00
01-Jun-25	4	0.01320	0.00013	0.01333		0.00	0.80	0.00	0.00
01-Jun-25	5	0.00468	0.00005	0.00473		0.00	0.80	0.00	0.00
01-Jun-25	6	0.00328	0.00003	0.00331		0.00	0.80	0.00	0.00
01-Jun-25	7	0.01582	0.00016	0.01598		0.00	0.80	0.00	0.00
01-Jun-25	8	0.03503	0.00035	0.03538		0.00	0.80	0.00	0.00
01-Jun-25	9	0.03613	0.00036	0.03649	0.5000	0.02	0.80	0.40	0.38
01-Jun-25	10	0.04071	0.00041	0.04112	4.5000	0.19	0.80	3.60	3.41
01-Jun-25	11	0.03702	0.00037	0.03739	7.5000	0.28	0.80	6.00	5.72
01-Jun-25	12	0.03716	0.00038	0.03754	11.0000	0.41	0.80	8.80	8.39
01-Jun-25	13	0.03755	0.00038	0.03793	12.0000	0.46	0.80	9.60	9.14
01-Jun-25	14	0.03786	0.00038	0.03824	8.0000	0.31	0.80	6.40	6.09
01-Jun-25	15	0.04182	0.00042	0.04224	4.5000	0.19	0.80	3.60	3.41
01-Jun-25	16	0.05016	0.00051	0.05067	2.0000	0.10	0.80	1.60	1.50
01-Jun-25	17	0.03954	0.00040	0.03994		0.00	0.80	0.00	0.00
01-Jun-25	18	0.03566	0.00036	0.03602		0.00	0.80	0.00	0.00
01-Jun-25	19	0.03410	0.00034	0.03444		0.00	0.80	0.00	0.00
01-Jun-25	20	0.02173	0.00022	0.02195		0.00	0.80	0.00	0.00
01-Jun-25	21	0.00526	0.00005	0.00531		0.00	0.80	0.00	0.00
01-Jun-25	22	0.00833	0.00008	0.00841		0.00	0.80	0.00	0.00
01-Jun-25	23	0.00143	0.00001	0.00144		0.00	0.80	0.00	0.00
01-Jun-25	24	0.00086	0.00001	0.00087		0.00	0.80	0.00	0.00
Total for day	, for	Off-peak			5.0000	0.00		4.00	3.80
microFIT cus		On-peak			45.0000	0.00		36.00	34.25
inicioi ii cu:	Monner 1.	Total			50.0000	0.00		40.00	38.05

Re-Issued: June 11, 2024April 28, 2025

									Difference
						Generated		Generated	between
					Generated	kWh at DAM	Contract	kWh at	contract price
				DAM OZP	kWh	OZP plus	price (\$/kWh)	contract price	and DAM OZP
		DAM OZP	LFDA	plus LFDA	(Assumption)	LFDA (\$)	(Assumption)	(\$)	plus LFDA (\$)
Date	Hour	Α	В	C = A+B	D	E = C X D	F	G = D X F	H = G - E
01-Jun-25	1	0.00707	0.00007	0.00714		0.00	0.8	0.00	0.00
01-Jun-25	2	0.00895	0.00009	0.00904		0.00	0.8	0.00	0.00
01-Jun-25	3	0.01321	0.00013	0.01334		0.00	0.8	0.00	0.00
01-Jun-25	4	0.01320	0.00013	0.01333		0.00	0.8	0.00	0.00
01-Jun-25	5	0.00468	0.00005	0.00473		0.00	0.8	0.00	0.00
01-Jun-25	6	0.00328	0.00003	0.00331		0.00	0.8	0.00	0.00
01-Jun-25	7	0.01582	0.00016	0.01598		0.00	0.8	0.00	0.00
01-Jun-25	8	0.03503	0.00035	0.03538		0.00	0.8	0.00	0.00
01-Jun-25	9	0.03613	0.00036	0.03649	0.5000	0.02	0.8	0.40	0.38
01-Jun-25	10	0.04071	0.00041	0.04112	4.5000	0.19	0.8	3.60	3.41
01-Jun-25	11	0.03702	0.00037	0.03739	7.5000	0.28	0.8	6.00	5.72
01-Jun-25	12	0.03716	0.00038	0.03754	11.0000	0.41	0.8	8.80	8.39
01-Jun-25	13	0.03755	0.00038	0.03793	12.0000	0.46	0.8	9.60	9.14
01-Jun-25	14	0.03786	0.00038	0.03824	8.0000	0.31	0.8	6.40	6.09
01-Jun-25	15	0.04182	0.00042	0.04224	4.5000	0.19	0.8	3.60	3.41
01-Jun-25	16	0.05016	0.00051	0.05067	2.0000	0.10	0.8	1.60	1.50
01-Jun-25	17	0.03954	0.0004	0.03994		0.00	0.8	0.00	0.00
01-Jun-25	18	0.03566	0.00036	0.03602		0.00	0.8	0.00	0.00
01-Jun-25	19	0.03410	0.00034	0.03444		0.00	0.8	0.00	0.00
01-Jun-25	20	0.02173	0.00022	0.02195		0.00	0.8	0.00	0.00
01-Jun-25	21	0.00526	0.00005	0.00531		0.00	0.8	0.00	0.00
01-Jun-25	22	0.00833	0.00008	0.00841		0.00	0.8	0.00	0.00
01-Jun-25	23	0.00143	0.00001	0.00144		0.00	0.8	0.00	0.00
01-Jun-25	24	0.00086	0.00001	0.00087		0.00	0.8	0.00	0.00
Total for day	for	Off-peak			5.0000	0.20		4.00	3.80
microFIT cus	tomer	On-peak			45.0000	1.75		36.00	34.25
1:		Total			50.0000	50.00		50.00	38.05

Note that On-peak represents electricity generated on business days between 11am and 7pm.

- Per Table 1 above, using HOEP (ADAM OZP plus LFDA (C) and the microFIT EG customer's hourly volume of generated electricity (BD), the distributor can calculate the wholesale market cost of energy for generation for 24 hours of each day of the month (CE).
- ii. Using the microFIT EG customer's contract price per kWh (₱₣), and the EG customer's hourly kWh volume of generated electricity (₱₱), the distributor can calculate the payment to the EG at contract price (₱₱).

Re-Issued: June 11, 2024April 28, 2025

- iii. The difference between the day ahead market cost of energy (C) and the payment to the EG at the contract price (G) and the DAM OZP plus LFDA (E) is the amount that is settled with the IESO (FH).
- iv. Data for columns (B), (CD), (E), (G) and (FH) must be aggregated for Off-peak and On-Peak periods for each month for settlement with the IESO.
- c) Using the same methodology for each hour of each subsequent day of June 2025, the distributor can then calculate the total on-peak and off-peak kWh volume of generated electricity, the total wholesale market cost of energy, and the payment to EG at the contract price for the whole month. The same calculations are then performed for microFIT EG customers 2 and 3 as well. Table 2 below shows a summary of the calculations for each of the three EG customers for the whole month of June 2025.

Re-Issued: June 11, 2024April 28, 2025

Table 2: Derivation of Full Month Settlement Calculation

				Generated		Carrantad
		DAM OZP	Canaratad	kWh at DAM OZP	Contract price	Generated kWh at
		plus LFDC	Generated kWh	plus LFDC	Contract price (\$/kWh)	
		1-		•	• • • •	contract
Dete	Harm	• • • •	(Assumption)	(\$)	(Assumption)	price (\$)
Date	Hour	A 0.0071.4	В	C = A X B	D 0.00	E-DXB
1-Jun-25	1	0.00714	0	0	0.80	0
1-Jun-25	2	0.00904	0	0	0.80	0
:	:	:	:	:	:	:
1-Jun-25	23	0.02174	0	0	0.80	0
1-Jun-25	24		0	0	0.80	0
Total for m	nonth for	Off-peak	200.0000	10.00		\$ 160.00
microFIT customer 1:		On-peak	1,800.0000	70.00		\$ 1,440.00
		Total	2,000.0000	80.00		\$ 1,600.00
1-Jun-25	1	0.00714	0.00	0.00	0.50	0.00
1-Jun-25	2	0.00904	0.00	0.00	0.50	0.00
:	•	:	:	:	:	:
1-Jun-25	23	0.02174	0	0	0.50	0.00
1-Jun-25	24	0.01226	0	0	0.50	0.00
Total for m	onth for	Off-peak	300.0000	20.00		\$ 150.00
	ustomer 2:	On-peak	3,700.0000	80.00		\$ 1,850.00
illicioi ii c	ustoniei 2.	Total	4,000.0000	100.00		\$ 2,000.00
1-Jun-25	1	0.00714	0	0		0
1-Jun-25	2	0.00904	0	0		0
:	:	:	:	:	:	:
1-Jun-25	23	0.02174	0	0		0
1-Jun-25	24	0.01226	0	0		0
Total for :-	aonth for	Off-peak	500.0000	50.00		\$ 150.00
	Total for month for microFIT customer 3:		6,500.0000	150.00		\$ 1,950.00
inicrofii C	ustomer 3:	Total	7,000.0000	200.00		\$ 2,100.00

Re-Issued: June 11, 2024April 28, 2025

Data		DAM OZP plus LFDA	Generated kWh (Assumption)	(\$)	(\$/kWh) (Assumption)	Generated kWh a contract price (\$
Date	Hour	Α	В	C = A X B	D	E = D X B
1-Jun-25	1	0.00714	0	0	0.80	
1-Jun-25	2	0.00904	0	0	0.80	(
:	:	;	:	:	:	:
1-Jun-25	23	0.02174	0	0	0.80	(
1-Jun-25	24	0.01226	0	0	0.80	(
Total for day	<i>i</i> for	Off-peak	200.0000	10.00		\$ 160.00
microFIT cus		On-peak	1,800.0000	70.00		\$ 1,440.00
		Total	2,000.0000	80.00		\$ 1,600.00
1-Jun-25	1	0.00714	0	0	0.50	(
1-Jun-25	2	0.00904	0	0	0.50	(
:	:	:	:	:	:	:
1-Jun-25	23	0.02174	0	0	0.50	(
1-Jun-25	24	0.01226	0	0	0.50	(
Total for day	, for	Off-peak	300.0000	20.00		\$ 150.00
microFIT cus		On-peak	3,700.0000	80.00		\$ 1,850.00
	stomer 2.	Total	4,000.0000	100.00		\$ 2,000.00
1-Jun-25	1	0.00714	0	0	0.30	(
1-Jun-25	2	0.00904	0	0	0.30	(
:	:	:	:	:	:	:
1-Jun-25	23	0.02174	0	0	0.30	(
1-Jun-25	24	0.01226	0	0	0.30	(
	. for	Off-peak	500.0000	50.00		\$ 150.00
Total for day		On-peak	6,500.0000	150.00		\$ 1,950.00
microFIT cus	stomer 3:	Total	7,000.0000	200.00		\$ 2,100.00

d) Combining data from all three microFIT EG customers, the distributor can arrive at the total kWh volume of generated electricity for the month for all of its microFIT EG customers, as well as the total wholesale market cost of energy and the total payments to EG at contract prices. This information will be used to calculate the EG Settlements with the IESO. See Table 3 below.

Table 3: Derivation of One Month Settlement Calculation for Three MicroFIT EG Customers

					Difference between
			Generated		contract price
			kWh at	Generated	and DAMP OZP
			DAM OZP	kWh at	plus LFDC for
		Generated	plus LFDC	contract	generated kWh
		kWh	(\$)	price (\$)	(\$)
Total for month (for all	Off-peak	1,000.0000	\$ 80.00	\$ 460.00	\$ 380.00
microFIT customers):	On-peak	12,000.0000	\$ 300.00	\$ 5,240.00	\$ 4,940.00
microrii customers).	Total	13,000.0000	\$ 380.00	\$ 5,700.00	\$ 5,320.00

								Difference
								between
							C	ontract price
			C	Senerated	C	Senerated		and DAM OZP
			k۷	Vh at DAM		kWh at	ŗ	olus LFDA for
		Generated		OZP plus		contract		generated
		kWh		LFDA (\$)		price (\$)		kWh(\$)
Total for month (for	Off-peak	1,000.0000	\$	80.00	\$	460.00	\$	380.00
all microFIT	On-peak	12,000.0000	\$	300.00	\$	5,240.00	\$	4,940.00
customers):	Total	13,000.0000	\$	380.00	\$	5,700.00	\$	5,320.00

e) The IESO settlement form for microFIT should be completed based on the data aggregated per Table 3 above. As part of the distributor's monthly online filing, the microFIT submission for June 2025 is illustrated below:

Table 4: Excerpt from IESO EG Settlements Submission for FIT and MicroFIT

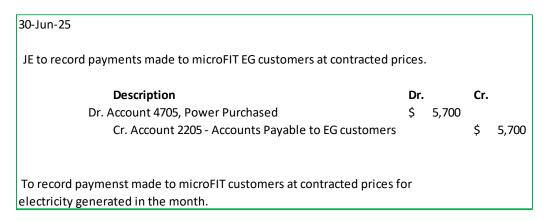
	Payments from IESO		Payments to IESO		No of Installations	
	kWh	\$	kWh	\$	#	
Off Peak	1,000	\$380			3	
On Peak	12,000	\$4,940			То Тор	

These amounts are subsequently reflected on the June 2025 IESO invoice to the distributor under Charge Type 1412.

f) FIT settlement should be performed based on the same methodology as microFIT, as provided in the example above.

Accounting Entries:

i) Record payments made to microFIT EG customers at contracted prices for electricity generated in the month.



Record EG settlement credit received typically through a reduction from overall charges on the monthly IESO invoice shown as CT 1412 on the invoice received for the month. A distributor would have to pay the IESO if the market price of energy was higher than the contract price.

30-Jun-25						
JE to record IESO Invoice CT 1412						
Description	Dr.	Cr.				
Dr. Account 2256 - IESO Accounts Payable Reduction	5,32	20				
Cr. Account 4705, Power Purchased			5,320			
To record settlement of microFIT EG customers' generated electricity for the						
month as shown on the IESO invoice as CT 1412						

In summary, the amounts to be recorded by a distributor in Account 4705 and ultimately reflected in Account 1588 in relation to embedded generation settlements can be shown in the T-account below using the assumptions in the illustrated example as follows:

Account 4705, Power Purchased

Debit	Credit
(i) 5,700	(ii)5,320

Re-Issued: June 11, 2024April 28, 2025

Net result: \$380 debit, i.e. Electricity purchased from embedded generator at HOEPDAM OZP + LFDA

Distributors should also ensure they have effective internal controls in place for the settlement process to ensure the input data to the settlement and the settlement amounts are fairly represented and accurately reported.

Renewable Energy Standard Offer Program

The RESOP settlement is performed based on the same methodology as microFIT, as provided in the example above.

Under the RESOP, distributors pay specific types of EGs at the price set out in the generator's standard offer contract. Distributors calculate the difference between the contracted payments to RESOP participants and the day ahead market price for the same amount of electricity and settle this difference with the IESO. This settlement amount appears as CT 1410 on the IESO invoice.

Figure 2 below shows the claim form excerpt that distributors must complete to settle the difference between the contract payments made to the EGs regarding RESOP and the wholesale market cost of energy.

Figure 2: Claims for the RESOP



The amounts paid to EGs at the contract price should be recorded in Account 4705, Power Purchased. The settlement amount under CT 1410 is also to be recorded in Account 4705, Power Purchased.

Re-Issued: June 11, 2024April 28, 2025

Ultimately, after settlement with the IESO, the net result of the amount paid by the distributor for the kWh volume of electricity it receives from an EG under the RESOP program should be based on the estimated day ahead market prices (or estimated DAM OZP plus LFDCLFDA).

After recording both of the entries, the distributor's Account 4705 would show power purchased at the -estimated day ahead market price (or estimated DAM OZP plus LFDCLFDA) for quantities received under RESOP contracts.

Re-Issued: June 11, 2024 April 28, 2025

Online Data Submission for Settlement with the IESO:

Distributors must follow the same methodology as described in the example for microFIT above.

Hydroelectric Contract Initiative Program

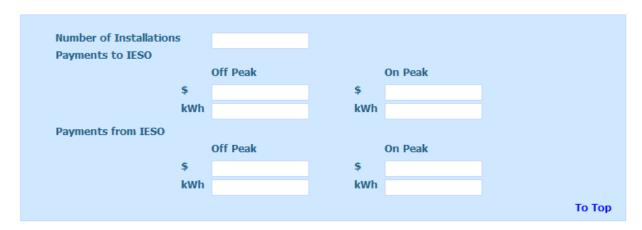
The HCIP settlement is performed based on the same methodology as microFIT, as provided in the example above.

Distributors with participating generation facilities calculate the difference between the contracted payments to HCIP participants and the estimated day ahead market price for the same amount of electricity and settle this difference with the IESO. This settlement amount appears as CT 1414 on the IESO invoice.

Ultimately, after settlement with the IESO, the net result of the amount paid by the distributor for the kWh volume of electricity it receives from an EG under the HCIP program should be based on the estimated day ahead market prices (or estimated DAM OZP plus LFDCLFDA).

Figure 3 below shows the claim form excerpt that distributors must complete to settle the difference between the contract payments made to the EGs regarding HCIP and the wholesale market cost of energy.

Figure 3: Claims for the HCIP



The amounts paid to HCIP participants at the contract price should be recorded in Account 4705, Power Purchased. The settlement amount on the IESO invoice under CT 1414 is also to be recorded in Account 4705. Power Purchased.

Re-Issued: June 11, 2024April 28, 2025

After recording both of the entries, the distributor's Account 4705 would show power purchased at the estimated DAM OZP plus <u>LFDCLFDA</u> for quantities received under HCIP contracts.

Online Data Submission for Settlement with the IESO:

Distributors must follow the same methodology as described in the example for microFIT above.

Re-Issued: June 11, 2024April 28, 2025

SECTION IV: Accounting Guidance related to Embedded Generation Reporting to the IESO, Impacting Account 1589, RSVA_{GA}

General Summary

The IESO requires distributors to submit the EG and Class A volumes as part of the distributor's monthly submission, as both of these elements are taken into account by the IESO in the determination of Charge Type 148 Class B - GA settlement amounts.

The IESO bills distributors the actual GA (CT 148) by aggregating the reported EG volume and the total power withdrawn from the IESO grid³⁹, excluding the volume from Class A customers.

A separate CT 147 is used by the IESO to bill the distributors for GA related to the distributor's Class A customers, based on the customer's peak demand factor.

The specific requirements for the submission of the settlement form have been detailed under part 5.5 of the IESO's Guide to Online Data submission.

³⁹ Net of any injections of embedded generation back into the transmission grid.